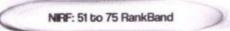




TATYASAHEB KORE COLLEGE OF PHARMACY

Warananagar, Tal: Panhala, Dist: Kolhapur, 416 113 (M.S.)
Phone: (02328) 223501, 223526, Fax: 223501; Website: www.tkcpdwarana.org
Email: principal@tkcpdwarana.org. tkcp.pc@unishivaji.ac.in



Dr. John Disouza Principal Hon. Dr. Vinayji V. Kore (Savkar) President

NIRF Ranking 2021

Action taken report

Induction / Refresher Program

IQAC meeting: Saturday, 4th September 2021

Item 1: To organize one Week Online Induction / Refresher Program

Committee members planned and make the required provision for the conduction of one Week Online Induction / Refresher Program "Induction of Novice Pharma Academicians".

Action Taken: One Week Online Induction / Refresher Program "Induction of Novice Pharma Academicians" was conducted from 22/11/2021 to 27/11/2021 in Phase I.

Training program

Item 2: Organise AICTE Sponsored 6 days Online STTP

Committee members planned and make the required provision for the conduction AICTE Sponsored 6 days Online STTP on Leveraging Academic Researchers on Developing Diagnostic Kits, Vaccines and Drug Product for Improved Therapy Management against Deadly Viruses: Lesson Learnt from COVID-19.

Action Taken: AICTE Sponsored 6 days Online STTP on Leveraging Academic Researchers on Developing Diagnostic Kits, Vaccines and Drug Product for Improved Therapy Management against Deadly Viruses: Lesson Learnt from COVID-19 was conducted from 13/12/21 to 28/12/21.

Research

Item 3: Participation in Avishkar 2021-22

Committee members decided to motivate the staff and students to participate in the "Avishkar 2021-22" Research convention.

Seminars, conferences, and workshops

Item 2: Participation in various offline seminars, conferences, and workshops





TATYASAHEB KORE COLLEGE OF PHARMACY

Warananagar, Tal: Panhala, Dist: Kolhapur, 416 113 (M.S.)
Phone: (02328) 223501, 223526, Fax: 223501; Website: www.tkcpdwarana.org
Email: principal@tkcpdwarana.org, tkcp.pc@unishivaji.ac.in

NIRF: 51 to 75 RankBand

Dr. John Disouza Principal Hon. Dr. Vinayji V. Kore (Savkar) President

Committee decided to motivate the staff and students to participate in various offline seminars, conferences, and workshops.

Action Taken: Students and faculties were encouraged to participate in national and international level seminars/workshops/conferences/symposia.

* WARANA

Date: 5th December, 2021

Mr. Kiran Patil

IQAC Co-ordinator

Dr. John Disouza PRINCIPAL

Shree Warana Vibhag Shikshan Mandal's TATYASAHEB KORE COLLEGE OF PHARMACY

Warananagar, Tal.: Panhala, Dist.: Kolhapur. Maharashtra, India - 416113.





TATYASAHEB KORE COLLEGE OF PHARMACY

Warananagar, Tal: Panhala, Dist: Kolhapur, 416 113 (M.S.)
Phone: (02328) 223501, 223526, Fax: 223501; Website: www.tkcpdwarana.org

Email: principal@tkcpdwarana.org. tkcp.pc@unishivaji.ac.in

NIRF: 51 to 75 RankBand

Dr. John Disouza Principal Hon. Dr. Vinayji V. Kore (Savkar) President

NIRF Ranking 2020

Action taken report

Teaching learning

IOAC meeting: 3rd JUNE 2020

Item 2: Implementation of online teaching tools for teaching learning

Committee members discussed various ways and tools of online teaching-learning.

Action Taken: All committee and departmental heads have been encouraged to use various tools of online teaching-learning. Vmedulife software was used for teaching and learning purpose.

Teaching learning

IQAC meeting: 3rd JUNE 2020

Item 3: Implementation of LMS though Vmedulife

All the committee members decided to motivate the faculties to implement LMS and ERP systems through VmEdulife at the Institue.

Action Taken: All the committee members' departmental heads have been informed to use the LMS and ERP systems through VmEdulife at the Institutional work.

Teaching learning

IQAC meeting: Wednesday, 3rd September 2020

Item 2: Review of online teaching tools for teaching learning

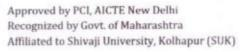
Committee members reviewed the online teaching learning and gave satisfactory remarks.

Teaching learning

IOAC meeting: Wednesday, 3rd September 2020

Item 3: Review of online examination modules

Committee members took an overview of the examination conducted through Vmedulife software and appreciated the efforts made by faculty members.





TATYASAHEB KORE COLLEGE OF PHARMACY

Warananagar, Tal: Panhala, Dist: Kolhapur, 416 113 (M.S.)
Phone: (02328) 223501, 223526, Fax: 223501; Website: www.tkcpdwarana.org
Email: principal@tkcpdwarana.org, tkcp.pc@unishivaji.ac.in

NIRF: 51 to 75 RankBand

Dr. John Disouza Principal Hon. Dr. Vinayji V. Kore (Savkar) President

NIRF Ranking 2020

IQAC meeting: Wednesday, 3rd September 2020

Item 4: NIRF Ranking 2020 - cognizance

The chairperson, Dr. John Disoua discussed the reasons behind the institute not being included in NIRF Ranking 2020. Further, committee members also discussed the plan and strategy for regaining the rank in the coming NIRF Ranking 2021.

Seminars, conferences, and workshops

IQAC meeting: Wednesday, 3rd September 2020

Item 5: Participation in various online seminars, conferences, and workshops

Committee decided to motivate the staff and students to participate in various online webinars, conferences, and workshops.

Academic Infrastructure

IQAC meeting: Monday, 1st March 2021

Item 2: Development of the cell culture lab

The committee members decided to setup up a cell culture lab and decision was made to purchase a biosafety cabinet and CO₂ incubator. Further, committee members agreed to provide additional funds from the institute to make a world-class lab.

Action Taken: Biosafety cabinet and CO2 incubator purchased in March 2021

Academic Infrastructure

IQAC meeting: Monday, 1st March 2021

Item 3: Development of Supercritical fluid extractor lab

The committee members decided to purchase the CO₂ extractor and the materials and additional things required for the development of the lab.

Action Taken: The CO₂ extractor was purchased in March 2021.

IOAC meeting: Monday, 1st March 2021





TATYASAHEB KORE COLLEGE OF PHARMACY

Warananagar, Tal: Panhala, Dist: Kolhapur, 416 113 (M.S.)
Phone: (02328) 223501, 223526, Fax: 223501; Website: www.tkcpdwarana.org
Email: principal@tkcpdwarana.org, tkcp.pc@unishivaji.ac.in

NIRF: 51 to 75 RankBand

Dr. John Disouza Principal Hon. Dr. Vinayji V. Kore (Savkar) President

Item 4: Installation of fire hydrant system for safety

The chairperson proposed installing a fire hydrant system on the college campus to prevent all kinds of fire hazards. All the committee members unanimously agreed to purchase the fire hydrant system in the institute

MARANANA

Date: 16th March, 2021

Mr. Kiran Patil

Dr. John Disouza
PRINCIPAL

Shree Warana Vibhag Shikshan Mandal's TATYASAHEB KORE COLLEGE OF PHARMACY

Warananagar, Tal.: Pankala, Dist.: Kolhapur. Maharashtra, India - 416113.





TATYASAHEB KORE COLLEGE OF PHARMACY

Warananagar, Tal: Panhala, Dist: Kolhapur, 416 113 (M.S.)

Phone: (02328) 223501, 223526, Fax: 223501; Website: www.tkcpdwarana.org

Email: principal@tkcpdwarana.org, tkcp.pc@unishivaji.ac.in

NIRF: 51 to 75 RankBand

Dr. John Disouza Principal Hon. Dr. Vinayji V. Kore (Savkar)
President

NIRF Ranking 2019

Action taken report

Teaching learning

IQAC meeting: 3rd JUNE 2020

Item 2: Implementation of online teaching tools for teaching learning

Committee members discussed various ways and tools of online teaching-learning.

Action Taken: All committee and departmental heads have been encouraged to use various tools of online teaching-learning. Vmedulife software was used for teaching and learning purpose.

Teaching learning

IQAC meeting: 3rd JUNE 2020

Item 3: Implementation of LMS though Vmedulife

All the committee members decided to motivate the faculties to implement LMS and ERP systems through VmEdulife at the Institue.

Action Taken: All the committee members' departmental heads have been informed to use the LMS and ERP systems through VmEdulife at the Institutional work.

Date: 16th June, 2020


Mr. Kiran Patil
IOAC Co-ordinator

PRINCIPAL

Shree Warana Vibhag Shikshan Mandal's TATYASAHEB KORE

COLLEGE OF PHARMACY

Warananagar, Tal.: Panhala, Dist.: Kolhapur. Maharashtra, India - 416113.





TATYASAHEB KORE COLLEGE OF PHARMACY

Warananagar, Tal: Panhala, Dist: Kolhapur, 416 113 (M.S.)
Phone: (02328) 223501, 223526, Fax: 223501; Website: www.tkcpdwarana.org
Email: principal@tkcpdwarana.org, tkcp.pc@unishivaji.ac.in

NIRF: 51 to 75 RankBand

Dr. John Disouza Principal Hon. Dr. Vinayji V. Kore (Savkar) President

IQAC Quordinator

NIRF Ranking 2018

Action taken report

Sponsored Research Details

IQAC meeting: 7th MARCH 2018

Item 2: Research and Development Cell

Action Taken: R&D cells formulated the college on 4th June 2018.

IPR

IQAC meeting: 7th MARCH 2018

Item 3: Intellectual Property Rights (IPR) Cell formulation

Action Taken: Intellectual Property Rights (IPR) Cell formulated the college on 4th June 2018.

Research and Professional Practice

IOAC meeting: Monday, 8th June 2018

Item 6: Application for the grants

The committee members promoted the discussed numerous way to generate funds through AICTE, AQIS, AARIA, SERB, MODROB., etc.

Action Taken: All heads of the departments and subject teachers were promoted to apply for the suggested grants.

Teaching Learning & Resources

IOAC meeting: Monday, 8th June 2018

Item 9: Teaching pedagogy workshops

After discussion, it has been decided to take efforts to organize teachers' training or workshops on the pedagogies of the various subjects.

Action Taken: Teaching pedagogy workshop on Product development and technology transfer subject was organized by IQAC coordinator, Mr. Kiran Patil on 25 August 2018. Besides, Dr.





TATYASAHEB KORE COLLEGE OF PHARMACY

Warananagar, Tal: Panhala, Dist: Kolhapur, 416 113 (M.S.)
Phone: (02328) 223501, 223526, Fax: 223501; Website: www.tkcpdwarana.org
Email: principal@tkcpdwarana.org, tkcp.pc@unishivaji.ac.in

NIRF: 51 to 75 RankBand

Dr. John Disouza Principal Hon. Dr. Vinayji V. Kore (Savkar) President

A. S. Manjappa organized a Teaching pedagogy workshop on Molecular Pharmaceutics on 25 August 2018.

Research and Professional Practice

IQAC meeting: Monday, 4th September 2018

Item 2: Participation in various seminars, conferences, and workshop

Committee decided to motivate the staff to participate in various seminars, conferences, and workshops.

Action Taken: Faculties were encouraged to participate in national and international level seminars/workshops/conferences/symposia.

NIRF Ranking 2019

IQAC meeting: Monday, 4th September 2018

Item 4: NIRF Ranking 2019 preparation

In the meeting, the chairperson Dr. John Disouza discussed the importance of the publications and the patents in the NIRF ranking and further discussed the urgency of faculty participation in publications and patents to improve the rank.

Action Taken: All heads of the departments and teachers were informed about the publication in the Scopus and Web of Science indexed (WoS) indexed journals.

Graduation Outcome

IQAC meeting: Friday, 7th December 2018

Item 2: Review on training and placement cell

Following discussion, it has been identified to make efforts to arrange campus interviews and placement events for the students.

Action Taken: TPO organized campus interviews of Abott, Alembic, and Advantmed.

Outreach & Inclusivity

IQAC meeting: Friday, 7th December 2018

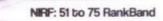
Item 3: Organisation of NSS activities





TATYASAHEB KORE COLLEGE OF PHARMACY

Warananagar, Tal: Panhala, Dist: Kolhapur, 416 113 (M.S.)
Phone: (02328) 223501, 223526, Fax: 223501; Website: www.tkcpdwarana.org
Email: principal@tkcpdwarana.org, tkcp.pc@unishivaji.ac.in



Dr. John Disouza Principal Hon. Dr. Vinayji V. Kore (Savkar) President

The committee made the decision to plan NSS events and to set up an NSS camp in the nearby village.

Action Taken: The NSS committee organized the NSS camp at Sawarde from 11/03/2019 to 17/03/2019.

Graduation Outcome

IQAC meeting: Friday, 1st March 2019

Item 2: Promotion of the industrial training

Committee members decided to provide industrial training and support to the final-year students.

Action Taken: It has been informed to the TPO regarding the arrangements of industrial training for final-year students.

COLLEGEO

* WARANP

Date: 12th March, 2019

Mr. Kiran Patil IOAC Co-ordinator Dr. John Disouza PRINCIPAL

Shree Warana Vibhag Shikshan Mandal's

TATYASAHEB KORE
COLLEGE OF PHARMACY

Warananagar, Tal.: Panhala, Dist.: Kolhapur. Maharashtra, India - 416113.





TATYASAHEB KORE COLLEGE OF PHARMACY

Warananagar, Tal: Panhala, Dist: Kolhapur, 416 113 (M.S.)
Phone: (02328) 223501, 223526, Fax: 223501; Website: www.tkcpdwarana.org

Email: principal@tkepdwarana.org. tkcp.pc@unishiyaji.ac.in

NIRF: 51 to 75 RankBand

Dr. John Disouza Principal Hon. Dr. Vinayji V. Kore (Savkar)
President

NIRF Ranking 2017

Action taken report

NIRF Ranking 2018 preparation

IQAC meeting: Thursday, 7th September 2017

Item 5: NIRF Ranking 2018 preparation

The chairperson of the meeting reviewed the stakeholder's importance of R&D and IPR criteria to get better ranks in the coming NIRF ranking.

Action taken: All heads of the departments and teachers were motivated for the research publication and filing of patents.

Criteria: Placement & Higher Studies

IQAC meeting: Thursday, 7th September 2017

Item 3: Organization of Pharma Entrepreneurs Conclave 2017

IQAC Committee decided to organize Pharma Entrepreneurs Conclave 2017 forum to understand the risks, roles, and responsibilities of entrepreneurs and to give new insight into entrepreneurship to the students.

Action taken: TPO Mr. SachinKumbhoje and the IQAC coordinator organized Pharma Entrepreneurs Conclave 2017 on 28th September 2017.

Placement & Higher Studies

IOAC meeting: Thursday, 6th December 2017

Item 2: Review on training and placement cell

After discussion, it has been decided to take efforts to organize placement activities and campus interviews for the students.

Action Taken: The training and Placement cell organized campus interviews.

Criteria "Perception and Finance"

IOAC meeting: Thursday, 6th December 2017





TATYASAHEB KORE COLLEGE OF PHARMACY

Warananagar, Tal: Panhala, Dist: Kolhapur, 416 113 (M.S.)

Phone: (02328) 223501, 223526, Fax: 223501; Website: www.tkcpdwarana.org

Email: principal@tkcpdwarana.org. tkcp.pc@unishivaji.ac.in

NIRF: 51 to 75 RankBand

Dr. John Disouza Principal Hon. Dr. Vinayji V. Kore (Savkar)
President

Item 6: NIRF Ranking 2018 preparation

The chairperson of the meeting enlightened and reviewed "perception" criteria in the NIRF ranking framework.

Action Taken: All heads of the departments and teachers were informed about the "perception" criteria in the NIRF ranking framework.

Sponsored Research Details

IQAC meeting: 7th MARCH 2018

Item 2: Research and Development Cell

The IQAC coordinator, Mr. Kiran Patil proposed to establish a Research and Development Cell to uplift the research and innovations that take place in the college.

IPR

IQAC meeting: 7th MARCH 2018

Item 3: Intellectual Property Rights (IPR) Cell formulation

The chairperson Dr. John Disouza proposed to establish an Intellectual property Rights cell to encourage, protect, manage, and commercialize Intellectual Property such as patents, copyright, trademarks, etc. generated through the college.

Ph.D Student Details

IOAC meeting: 7th MARCH 2018

Ph.D. lab development

The committee discussed the importance of the development of a center for Ph.D. aspirants. The committee encouraged senior faculty members to apply for the research guide for Ph.D. students.

Z + WARA

Date: 21st March, 2018

Mr. Kiran Patil

IRAC Coordinas

PRINCIPAL
Shree Warana Vibhag Shikshan Mandal's
TATYASAHEB KORE
COLLEGE OF PHARMACY

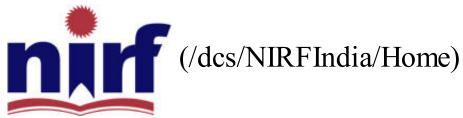
Warananagar, Tal.: Panhala, Dist.: Kolhapur. Maharashtra, India - 416113.



National Institutional Ranking Framework

Ministry of Human Resource Development

Government of India



Welcome to Data Capturing System: PHARMACY

Institute ID: IR17-PHRM-1-17648

Institute Name: SHREE WARANA VIBHAG SHIKSHAN MANDAL'S TATYASAHEB KORE COLLEGE OF

PHARMACY, WARANANAGAR

Full Report

Institute ID: IR17-PHRM-1-17648

Institute Name:

SHREE WARANA VIBHAG SHIKSHAN MANDAL'S TATYASAHEB KORE COLLEGE OF PHARMACY,

WARANANAGAR

Sanctioned (Approved) Intake

Academic Year	2015-16	2014-15	2013-14	2012-13	2011-12
UG [4 Years Program(s)]	60	60	60	60	
PG [2 Years Program(s)]	42	42			

Total Actual Student Strength (Program(s) Offered by Your Institution)

All No. of No. of Total Within	Outside Outside	Economically Socially
--------------------------------	-----------------	-----------------------

programs of all years)	Male Students	Female Students	Students	State (Including male & female)	State (Including male & female)	Country (Including male & female)	Backward (Including male & female)	Challenged (SC+ST+OBC Including male & female)
UG	102	170	272	272	0	0	65	86
PG	43	28	71	71	0	0	0	9

Placement & Higher Studies

UG [4 Years	Program(s)]: Placen	nent & higher studies	for previous 3 years

Academic Year	No. of first year students admitted in the year	Academic Year	No. of students admitted (Lateral Entry)	Academic Year	No. of students graduating in minimum stipulated time	No. of students placed through campus placement	Median salary of placed graduates (Amount in Rs.)	No. of students selected for Higher Studies
(2010- 11)	55	(2011- 12)	20	(2013- 14)	69	38	210000 (TWOLAKH TEN THOUSAND	24
(2011- 12)	59	(2012- 13)	13	(2014- 15)	71	42	250000 (TWO LAKH FIFTY THOUSAND	17
(2012- 13)	59	(2013- 14)	13	(2015- 16)	66	40	275000 (TWO LAKH SEVENTY FIVE THOUSAND	19

)	
--	--	--	--	--	--	--	---	--

PG [2 Years Program(s)]: Placement & higher studies for previous 3 years

Academic Year	No. of first year students admitted in the year	Academic Year	No. of students graduating in minimum stipulated time	No. of students placed through campus placement	Median salary of placed graduates (Amount in Rs.)	No. of students selected for Higher Studies
(2012- 13)	34	(2013- 14)	34	32	230000(TWO LAKH THIRTY THOUSAND)	0
(2013- 14)	23	(2014- 15)	19	18	255000(TWO LAKH FIFTY FIVE THOUSAND)	0
(2014- 15)	39	(2015- 16)	36	30	300000(THREE LAKH)	1

Entrepreneurship

No. of sustained spin-off companies set up over the previous 5 years (2011-2016)(Companies started by the Students/Alumni/Faculty in the institutions business incubators): $\boxed{3}$

Top University Admission Data

No. of graduating students from your	ins	titution who were admitted int	ο Τοι	University/Institution to pursue
higher studies in the year 2015-16:	4			

No. of PG students admitted into your institutions from Top Institution in the year 2015-16:

No. of Ph.D students admitted into your institutions from Top Institution in the year 2015-16:

Total No.of PG & Ph.D students admitted:	1
--	---

Ph.D Student Details

No. of Ph.D students graduated (including Integrated Ph.D)

2015-16	2014-15	2013-14
0	0	0

Faculty Details

	#	Name	Age	Designation	Gender	Qualification	Experience (In Months)
0	1	AAMIR AZIZ MODAK	28	Assistant Professor	Male	M. Pharm	18
0	2	ABHINANDAN RAOSAHEB PATIL	28	Assistant Professor	Male	M. Pharm	29
0	3	AJIT BABURAO PATIL	30	Assistant Professor	Male	M. Pharm	16
0	4	AMOL SHANTINATH SHERIKAR	32	Assistant Professor	Male	M. Pharm	111
0	5	ASHISH KASIM MULLANI	34	Assistant Professor	Male	M. Pharm	108
0	6	DR AREHALLI SIDRAMAPPA MANJAPPA	35	Assistant Professor	Male	Ph.D	117
0	7	DR JOHN INTRU DISOUZA	40	Professor	Male	Ph.D	240

0	8	DR SANJEEVANI RAJARAM DESAI	30	Assistant Professor	Female	Ph.D	74
0	9	DR SANTOSH AMBADAS PAYGHAN	33	Assistant Professor	Male	Ph.D	156
0	10	GORAKH JAYVANT DHUMAL	26	Assistant Professor	Male	M. Pharm	30
0	11	KIRAN SHIVAJI PATIL	32	Assistant Professor	Male	M. Pharm	67
0	12	MAHANTHESH CHIDAMBARAIAH MATTAD	50	Assistant Professor	Male	M. Pharm	111
0	13	MAYURESH VITTHAL SHINDE	33	Assistant Professor	Male	M. Pharm	116
0	14	POPAT SONAPPA KUMBHAR	27	Assistant Professor	Male	M. Pharm	18
0	15	SANDEEP DINKAR CHAVAN	29	Assistant Professor	Male	M. Pharm	62
•	16	SAYALI DILIP POWAR	25	Assistant Professor	Female	M. Pharm	16
•	17	SHALAKA RAMAKANT PATKI	33	Assistant Professor	Female	M. Pharm	78
0	18	SHRIRAM BABU NIKAM	29	Assistant Professor	Male	M. Pharm	50
•	19	SHWETASINGH SHIVBAHADURSINGH THAKUR	29	Assistant Professor	Female	M. Pharm	6
•	20	SUNITA SAKHARAM SHINDE	36	Assistant Professor	Female	M. Pharm	111
•	21	SUPRIYA DAYANAND GAIKWAD	30	Assistant Professor	Female	M. Pharm	67
•	22	VIKRAM HEMANT POTDAR	32	Assistant	Male	M. Pharm	99

				Professor			
0	23	VINOD SHIVAJI MULE	31	Assistant Professor	Male	M. Pharm	72
0	24	ZAKI HUSAIN JAHANGIR TAMBOLI	29	Assistant Professor	Male	M. Pharm	63

Financial Resources: Utilised Amount for the Capital & Operational expenditure for previous 3 years

Financial Year	2015-16	2014-15	2013-14				
	Utilised Amount	Utilised Amount	Utilised Amount				
Annual Capital Expenditure on Academic Activities and Resources (excluding expenditure on buildings)							
Library	262979 (TWO LAKH SIXTY TWO THOUSAND NINE HUNDRED SEVENTY NINE)	315415 (THREE LAKH FIFTEEN THOUSAND FOUR HUNDRED FIFTEEN)	402091 (FOUR LAKH TWO THOUSAND NINETY ONE)				
New Equipment for Laboratories	2078713 (TWENTY LAKH SEVENTY EIGHT THOUSAND SEVEN HUNDRED THIRTEEN)	2311155 (TWENTY THREE LAKH ELEVEN THOUSAND ONE HUNDRED FIFTY FIVE)	3659354 (THIRTY SIX LAKH FIFTY NINE THOUSAND THREE HUNDRED FIFTY FOUR)				
Engineering Workshops	0 (ZERO)	0 (ZERO)	0 (ZERO)				
Studios	0 (ZERO)	0 (ZERO)	0 (ZERO)				
Other suitably identified academic activities	103236 (ONE LAKH THREE THOUSAND TWO HUNDRED THIRTY SIX)	169203 (ONE LAKH SIXTY NINE THOUSAND TWO HUNDRED THREE)	0 (ZERO)				

Annual Operational Expenditure								
Salaries (Teaching and Non Teaching staff)	18462737 (ONE CRORE EIGHTY FOUR LAKHS SIXTY TWO THOUSAND SEVEN HUNDRED THIRTY SEVEN)	14857824 (ONE CRORE FORTY EIGHT LAKH FIFTY SEVEN THOUSAND EIGHT HUNDRED TWENTY FOUR)	13927294 (ONE CRORE THIRTY NINE LAKH TWENTY SEVEN THOUSAND TWO HUNDRED NINETY FOUR ONLY)					
Maintenance of Academic Infrastructure or consumables, other running expenditures, Seminars/Conferences/Works etc. (excluding maintenance of hostels and allied services)	6365296 (SIXTY THREE LAKHS sh 6 pery five THOUSAND TWO HUNDRED NINETY SIX)	7356947 (SEVENTY THREE LAKHS FIFTY SIX THOUSAND NINE HUNDRED FORTY SEVEN)	6104085 (SIXTY ONE LAKH FOUR THOUSAND EIGHTY FIVE)					

Women Diversity

No. of women members in senior administrative positions, such as Head of Departments, Dean or Institute Heads in previous academic year (2015-16): 1

IPR

Calendar Year	2015	2014	2013
No. of Patents Filed	1	0	0
No. of Patents Published	0	0	0
No. of Patents Granted	0	0	0
No. of Patents Licensed	0	0	0

Did your institution transferred atleast one technology in the previous three years?: No

Financial Year	2015-16	2014-15	2013-14
Earning From Patents (Amount in Rupees)	0	0	0
Enter Amount in Words	ZERO	ZERO	ZERO

Sponsored Research Details

Financial Year	2015- 16	2014-15	2013-14
Total no. of Sponsored Projects	0	3	6
Total no. of Funding Agencies	0	1	2
Total Amount Received (Amount in Rupees)	0	49000	255000
Amount Received in Words	ZERO	FORTY NINE THOUSAND ONLY	TWO LAKH FIFTY FIVE THOUSAND ONLY

Consultancy Project Details

Financial Year	2015-16	2014-15	2013-14
Total no. of Consultancy Projects	1	5	1
Total no. of Client Organizations	1	3	1
Total Amount Received (Amount in Rupees)	10000	154000	20000

Amount Received in Words	TEN	ONE LAKH FIFTY FOUR	TWENTY
	THOUSAND	THOUSAND ONLY	THOUSAND ONLY
	ONLY		

Executive Development Program

Financial Year	2015-16	2014-15	2013-14
Total no. of Executive Development Programs	3	3	3
Total no. of Participants	64	100	63
Total Annual Earnings (Amount in Rupees)	239000	375000	244000
Total Annual Earnings in Words	TWO LAKH THIRTY NINE THOUSAND ONLY	THREE LAKH SEVENTY FIVE THOUSAND ONLY	TWO LAKH FORTY FOUR THOUSAND ONLY

Facilities for PCS: Facilities of physically challenged students

1. Do your institution buildings have Lifts/Ramps?	Yes, in all the buildings
2. Do your institution have provision for walking aids, includingwheelchairs and transportation from one building to another for handicapped students?	Yes, in all the buildings
3. Do your institution buildings have specially designed toilets for handicapped students?	Yes, in all the buildings



Welcome to Data Capturing System: PHARMACY

Institute Name: SHREE WARANA VIBHAG SHIKSHAN MANDAL'S TATYASAHEB KORE COLLEGE OF PHARMACY, WARANANAGAR (IR-1-P-P-S-16067)

Parameter-wise Score

TLR(100)	RPC(100)	GO(100)	OI(100)	PR(100)
56.46	3.98	61.27	55.56	0.00

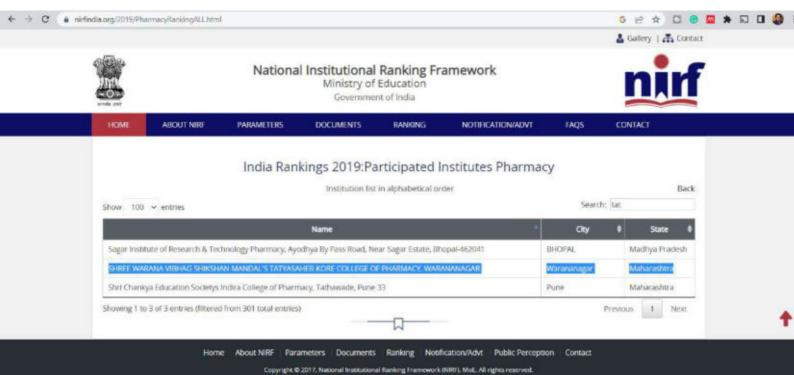
TLR: Teaching
Learning
& Resources

RPC: Research and Professional Practice

GO: Graduation Outcome

OI: Outreach & Inclusivity

PR: Perception



National Institutional Ranking Framework Ministry of Human Resource Development

Ministry of Human Resource Development
Government of India
Welcome to Data Capturing System: PHARMACY

Submitted Institute Data for NIRF'2020'

Institute Name: SHREE WARANA VIBHAG SHIKSHAN MANDAL'S TATYASAHEB KORE COLLEGE OF PHARMACY, WARANANAGAR [IR-P-S-16067]

Sanctioned (Approved) Intake

Academic Year	2018-19	2017-18	2016-17	2015-16	2014-15	2013-14
UG [4 Years Program(s)]	60	60	60	60	-	-
PG [2 Year Program(s)]	30	30	-	-	-	-

Total Actual Student Strength (Program(s) Offered by Your Institution)

(All programs of all years)	No. of Male Students	No. of Female Students	Total Students	Within State (Including male & female)	Outside State (Including male & female)	Outside Country (Including male & female)	Economically Backward (Including male & female)	Socially Challenged (SC+ST+OBC Including male & female)	No. of students receiving full tuition fee reimbursement from the State and Central Government	No. of students receiving full tuition fee reimbursement from Institution Funds	No. of students receiving full tuition fee reimbursement from the Private Bodies	No. of students who are not receiving full tuition fee reimbursement
UG [4 Years Program(s)]	123	133	256	256	0	0	177	79	70	0	0	186
PG [2 Year Program(s)]	22	31	53	53	0	0	32	21	26	0	0	27

Placement & Higher Studies

UG [4 Years Program(s)]: Placement & higher studies for previous 3 years

Academic Year	No. of first year students intake in the year	No. of first year students admitted in the year	Academic Year	No. of students admitted through Lateral entry	Academic Year	No. of students graduating in minimum stipulated time	No. of students placed	Median salary of placed graduates(Amount in Rs.)	No. of students selected for Higher Studies
2013-14	60	60	2014-15	16	2016-17	72	12	180000(One Lakh Eighty Thousand)	24
2014-15	60	60	2015-16	14	2017-18	69	24	180000(One Lakh Eighty Thousand)	8
2015-16	60	60	2016-17	6	2018-19	65	30	200000(Two Lakh)	11

PG [2 Years Program(s)]: Placement & higher studies for previous 3 years

Academic Year	No. of first year students intake in the year	No. of first year students admitted in the year	Academic Year	No. of students graduating in minimum stipulated time	No. of students placed	Median salary of placed graduates(Amount in Rs.)	No. of students selected for Higher Studies
2015-16	42	31	2016-17	30	3	180000(One Lakh Eighty Thousand)	1
2016-17	30	25	2017-18	23	13	250000(Two Lakh Fifty Thousand)	0
2017-18	30	30	2018-19	27	3	250000(Two Lakh Fifty Thousand)	0

Ph.D Student Details

This diadalit solution					
Ph.D (Student pursuing doctoral program till 2017-18; Students admitted in the academic year 2018-19 should not be entered here.)					
		Total Students			
Full Time		1			
Part Time		6			
	No. of Ph.D students graduat	ed (including Integrated Ph.D)			
	2018-19	2017-18	2016-17		
Full Time	1	0	0		
Part Time	0	0	0		

Financial Resources: Utilised Amount for the Capital expenditure for previous 3 years

Academic Year	2018-19	2017-18	2016-17				
	Utilised Amount	Utilised Amount	Utilised Amount				
	Annual Capital Expenditure on Academic Activities and Resources (excluding expenditure on buildings)						
Library	345493 (Three Lakh Forty Five Thousand Four Hundred Ninety Three)	550397 (Five Lakh Fifty Thousand Three Hundred Ninety Seven)	307062 (Three Lakh Seven Thousand Sixty Two)				
New Equipment for Laboratories	3633545 (Thirty Six Lakh Thirty Three Thousand Five Hundred Forty Five)	2592306 (Twenty Five Lakh Ninety Two Thousand Three Hundred Six)	1522959 (Fifteen Lakh Twenty Two Thousand Nine Hundred Fifty Nine)				
Other expenditure on creation of Capital Assets (excluding expenditure on Land and Building)	375550 (Three Lakh Seventy Five Thousand Five Hundred Fifty)	192666 (One Lakh Ninety Two Thousand Six Hundred Sixty Six)	191727 (One Lakh Ninety One Thousand Seven Hundred Twenty Seven)				

Financial Resources: Utilised Amount for the Operational expenditure for previous 3 years

Academic Year	2018-19	2017-18	2016-17				
	Utilised Amount	Utilised Amount	Utilised Amount				
Annual Operational Expenditure							
Salaries (Teaching and Non Teaching staff)	20065625 (Two Crore Sixty Five Thousand Six Hundred Twenty Five)	20726546 (Two Crore Seven Lakh Twenty Six Thousand Five Hundred Forty Six)	20298650 (Two Crore Two Lakh Ninety Eight Thousand Six Hundred Fifty)				
Maintenance of Academic Infrastructure or consumables and other running expenditures(excluding maintenance of hostels and allied services,rent of the building, depreciation cost, etc)	6696069 (Sixty Six Lakh Ninety Six Thousand Sixty Nine)	5080689 (Fifty Lakh Eighty Thousand Six Hundred Eighty Nine	4349448 (Forty Three Lakh Forty Nine Thousand Four Hundred Forty Eight)				
Seminars/Conferences/Workshops	55587 (Fifty Five Thousand Five Hundred Eighty Seven)	857140 (Eight Lakh Fifty Seven Thousand One Hundred Forty	154310 (One Lakh Fifty Four Thousand Three Hundred Ten)				

IPR

Calendar year	2018	2017	2016
No. of Patents Published	1	1	0
No. of Patents Granted	0	0	0

Sponsored Research Details

Financial Year	2018-19	2017-18	2016-17
Total no. of Sponsored Projects	5	1	3
Total no. of Funding Agencies	1	1	1
Total Amount Received (Amount in Rupees)	82000	10000	30000
Amount Received in Words	EIGHTY TWO THOUSAND	TEN THOUSAND	THIRTY THOUSAND

Consultancy Project Details

Financial Year	2018-19	2017-18	2016-17
Total no. of Consultancy Projects	10	6	7
Total no. of Client Organizations	5	3	3
Total Amount Received (Amount in Rupees)	22000	12000	31000
Amount Received in Words	TWENTY TWO THOUSAND	TWELVE THOUSAND	THIRTY ONE THOUSAND

PCS Facilities: Facilities of physically challenged students

1. Do your institution buildings have Lifts/Ramps?	Yes, more than 80% of the buildings
2. Do your institution have provision for walking aids, includingwheelchairs and transportation from one building to another for handicapped students?	Yes
3. Do your institution buildings have specially designed toilets for handicapped students?	Yes, more than 80% of the buildings

Awards Details

1. How many faculty member of your institution have received highly reputed national/international awards/recognition from central government agencies in the previous academic year 2018-19	0
2. How many students of your institution have won international awards in the previous academic year 2018-19	0

Faculty Details

Srno	Name	Age	Designation	Gender	Qualification	Experience (In Months)	Is Associated Last Year	Currently working with institution?	Joining Date	Leaving Date	Association type
1	DR JOHN INTRU DISOUZA	43	Professor	Male	Ph.D	274	Yes	Yes	27-03-2010		Regular
2	DR MAHANTHESH CHIDAMBARAIAH MATTAD	53	Assistant Professor	Male	Ph.D	149	Yes	Yes	01-06-2007		Regular
3	MAYURESH VITTHAL SHINDE	36	Assistant Professor	Male	M. Pharm	153	Yes	Yes	02-07-2007		Regular
4	DR AREHALLI SIDRAMAPPA MANJAPPA	38	Assistant Professor	Male	Ph.D	154	Yes	Yes	01-01-2008		Regular
5	SUNITA SAKHARAM SHINDE	39	Assistant Professor	Female	M. Pharm	148	Yes	Yes	01-07-2008		Regular

6	VIKRAM HEMANT POTDAR	35	Assistant Professor	Male	M. Pharm	136	Yes	Yes	01-07-2008	-	Regular
7	DR AMOL SHANTINATH SHERIKAR	34	Assistant Professor	Male	Ph.D	145	Yes	Yes	01-07-2008	-	Regular
8	SANDEEP DINKAR CHAVAN	32	Assistant Professor	Male	M. Pharm	99	Yes	Yes	01-08-2011		Regular
9	DR SANJEEVANI RAJARAM DESAI	33	Assistant Professor	Female	Ph.D	112	Yes	Yes	01-07-2010		Regular
10	SHALAKA RAMAKANT PATKI	35	Assistant Professor	Female	M. Pharm	116	Yes	Yes	27-03-2010		Regular
11	SUPRIYA DAYANAND GAIKWAD	33	Assistant Professor	Female	M. Pharm	89	Yes	Yes	02-07-2012		Regular
12	KIRAN SHIVAJI PATIL	35	Assistant Professor	Male	M. Pharm	104	Yes	Yes	01-03-2011		Regular
13	POPAT SONAPPA KUMBHAR	30	Assistant Professor	Male	M. Pharm	45	Yes	Yes	01-02-2016		Regular
14	SAYALI DILIP POWAR	27	Assistant Professor	Female	M. Pharm	43	Yes	Yes	01-01-2016		Regular
15	AJIT BABURAO PATIL	33	Assistant Professor	Male	M. Pharm	43	Yes	Yes	01-01-2016		Regular
16	PRATIK PRAKASH MASKE	31	Assistant Professor	Male	M. Pharm	38	Yes	Yes	01-09-2017		Regular
17	MANASI SUHAS SHETE	25	Assistant Professor	Female	Master of Pharmacy	29	Yes	Yes	06-09-2018		Regular
18	SWAPNIL SANJAY CHOPADE	27	Assistant Professor	Male	M. Pharm	5	Yes	Yes	01-06-2019		Regular
19	PRITESH DEEPAK LOLE	28	Assistant Professor	Male	M.Tech	14	Yes	Yes	01-09-2018		Visiting

National Institutional Ranking Framework

Ministry of Education Government of India

Welcome to Data Capturing System: PHARMACY

Submitted Institute Data for NIRF'2021'

Institute Name: SHREE WARANA VIBHAG SHIKSHAN MANDAL'S TATYASAHEB KORE COLLEGE OF PHARMACY, WARANANAGAR [IR-P-S-16067]

Sanctioned (Approved) Intake

Academic Year	2019-20	2018-19	2017-18	2016-17	2015-16	2014-15
UG [4 Years Program(s)]	60	60	60	60	-	-
PG [2 Year Program(s)]	30	30	-	-	-	-

Total Actual Student Strength (Program(s) Offered by Your Institution)

(All programs of all years)	No. of Male Students	No. of Female Students	Total Students	Within State (Including male & female)	Outside State (Including male & female)	Outside Country (Including male & female)	Economically Backward (Including male & female)	Socially Challenged (SC+ST+OBC Including male & female)	No. of students receiving full tuition fee reimbursement from the State and Central Government	No. of students receiving full tuition fee reimbursement from Institution Funds	No. of students receiving full tuition fee reimbursement from the Private Bodies	No. of students who are not receiving full tuition fee reimbursement
UG [4 Years Program(s)]	134	115	249	249	0	0	170	65	65	1	0	169
PG [2 Year Program(s)]	17	31	48	48	0	0	22	16	17	0	0	21

Placement & Higher Studies

UG [4 Years Program(s)]: Placement & higher studies for previous 3 years

Academic Year	No. of first year students intake in the year	No. of first year students admitted in the year	Academic Year	No. of students admitted through Lateral entry	Academic Year	No. of students graduating in minimum stipulated time	No. of students placed	Median salary of placed graduates(Amount in Rs.)	No. of students selected for Higher Studies
2014-15	60	60	2015-16	14	2017-18	69	61	340000(THREE LAKHS FORTY THOUSAND ONLY)	8
2015-16	60	60	2016-17	6	2018-19	65	50	280000(TWO LAKHS EIGHTY THOUSAND ONLY)	11
2016-17	60	60	2017-18	6	2019-20	66	38	210000(TWO LAKH TEN THOUSAND ONLY)	21

PG [2 Years Program(s)]: Placement & higher studies for previous 3 years

Academic Year	No. of first year students intake in the year	No. of first year students admitted in the year	Academic Year	No. of students graduating in minimum stipulated time	No. of students placed	Median salary of placed graduates(Amount in Rs.)	No. of students selected for Higher Studies
2016-17	30	25	2017-18	23	21	450000(FOUR LAKH FIFTY THOUSAND ONLY)	2

2017-18	30	30	2018-19	27	25	380000(THREE LAKH EIGHTY THOUSAND ONLY)	2
2018-19	30	23	2019-20	0	0	0(Zero)	0

Ph.D Student Details

Ph.D (Student pursuing doctoral program till 2019-20 Students admitted in the academic year 2020-21 should not be entered here.)							
Total Students							
Full Time		1					
Part Time		9					
No. of Ph.D students graduated (including Integrated Ph.D)							
	2019-20	2018-19	2017-18				
Full Time	1	1	0				
Part Time	0	0	1				

Financial Resources: Utilised Amount for the Capital expenditure for previous 3 years

Academic Year	2019-20	2018-19	2017-18					
	Utilised Amount	Utilised Amount	Utilised Amount					
Annual Capital Expenditure on Academic Activities and Resources (excluding expenditure on buildings)								
Library	100000 (ONE LAKH ONLY PROISION)	345493 (THREE LAKH FORTY FIVE THOUSAND FOUR HUNDRED NINTY THREE)	550397 (FIVE LAKH FIFTY THOUSAND THREE HUNDRED NINETY SEVEN)					
New Equipment for Laboratories	300000 (THREE LAKH ONLY PROVISION)	3633545 (THIRTY SIX LAKH THIRTY THREE THOUSAND FIVE HUNDRED FORTY FIVE)	2592306 (TWENTY FIVE LAKH NINTY TWO THOUSAND THREE HUNDRED SIX)					
Other expenditure on creation of Capital Assets (excluding expenditure on Land and Building)	0 (ZERO)	375550 (THREE LAKH SEVENTY FIVE THOUSAND FIVE HUNDRED FIFTY)	192666 (ONE LAKH NINETY TWO SIX HUNDRED SIXTY SIX)					

Financial Resources: Utilised Amount for the Operational expenditure for previous 3 years

Academic Year	2019-20	2018-19	2017-18					
Utilised Amount		Utilised Amount	Utilised Amount					
Annual Operational Expenditure								
Salaries (Teaching and Non Teaching staff)	19795869 (ONE CRORE NINETY SEVEN LAKH NINETY FIVE THOUSAND EIGHT HUNDRED SIXTY NINE)	20065625 (TWO CRORE SIXTY FIVE THOUSAND SIX HUNDRED TWENTY FIVE)	20726546 (TWO CRORE SEVEN LAKH TWENTY SIX THOUSAND FIVE HUNDRED FORTY SIX)					
Maintenance of Academic Infrastructure or consumables and other running expenditures(excluding maintenance of hostels and allied services,rent of the building, depreciation cost, etc)	1625834 (SIXTEEN LAKH TWENTY FIVE THOUSAND EIGHT HUNDRED THIRTY FOUR)	6696069 (SIXTY SIX LAKH NINETY SIX THOUSAND SIXTY NINE)	5080689 (FIFTY LAKH EIGHTY THOUSAND SIX HUNDRED EIGHTY NINE)					
Seminars/Conferences/Workshops	0 (ZERO)	55587 (FIFTY FIVE THOUSAND FIVE HUNDRED EIGHTY SEVEN)	857140 (EIGHT LAKH FIFTY SEVEN THOUSAND ONE HUNDRED FORTY)					

IPR

Calendar year	2019	2018	2017
No. of Patents Published	2	0	0

No. of Patents Granted	0	0	0
------------------------	---	---	---

Sponsored Research Details

Financial Year	2019-20	2018-19	2017-18	
Total no. of Sponsored Projects	3	5	1	
Total no. of Funding Agencies	2	1	1	
Total Amount Received (Amount in Rupees)	3012000	82000	10000	
Amount Received in Words	THIRTY LAKHS TWELVE THOUSAND ONLY	EIGHTY TWO THOUSAND ONLY	TEN THOUSAND ONLY	

Consultancy Project Details

Financial Year	2019-20	2018-19	2017-18	
Total no. of Consultancy Projects	18	10	6	
Total no. of Client Organizations	0	5	3	
Total Amount Received (Amount in Rupees)	2700	22000	12000	
Amount Received in Words	TWO THOUSAND SEVEN HUNDRED ONLY	TWENTY TWO THOUSAND ONLY	TWELVE THOUSAND ONLY	

PCS Facilities: Facilities of physically challenged students

1. Do your institution buildings have Lifts/Ramps?	Yes, more than 80% of the buildings
2. Do your institution have provision for walking aids, includingwheelchairs and transportation from one building to another for handicapped students?	Yes
3. Do your institution buildings have specially designed toilets for handicapped students?	Yes, more than 80% of the buildings

Faculty Details

Srno	Name	Age	Designation	Gender	Qualification	Experience (In Months)	Is Associated Last Year	Currently working with institution?	Joining Date	Leaving Date	Association type
1	DR JOHN INTRU DISOUZA	44	Professor	Male	Ph.D	286	Yes	Yes	27-03-2010		Regular
2	DR MAHANTHESH CHIDAMBARAIAH MATTAD	54	Assistant Professor	Male	Ph.D	161	Yes	Yes	01-06-2007		Regular
3	MAYURESH VITTHAL SHINDE	37	Assistant Professor	Male	M. Pharm	165	Yes	Yes	02-07-2007		Regular
4	DR AREHALLI SIDRAMAPPA MANJAPPA	39	Assistant Professor	Male	Ph.D	166	Yes	Yes	01-01-2008		Regular
5	SUNITA SAKHARAM SHINDE	40	Assistant Professor	Female	M. Pharm	172	Yes	Yes	01-07-2008		Regular
6	VIKRAM HEMANT POTDAR	36	Assistant Professor	Male	M. Pharm	148	Yes	Yes	01-07-2008		Regular

7	DR AMOL SHANTINATH SHERIKAR	35	Assistant Professor	Male	Ph.D	169	Yes	Yes	01-07-2008	 Regular
8	SANDEEP DINKAR CHAVAN	33	Assistant Professor	Male	M. Pharm	111	Yes	Yes	01-08-2011	 Regular
9	DR SANJEEVANI RAJARAM DESAI	34	Assistant Professor	Female	Ph.D	124	Yes	Yes	01-07-2010	 Regular
10	SHALAKA RAMAKANT PATKI	36	Assistant Professor	Female	M. Pharm	128	Yes	Yes	27-03-2010	 Regular
11	SUPRIYA DAYANAND GAIKWAD	34	Assistant Professor	Female	M. Pharm	101	Yes	Yes	02-07-2012	 Regular
12	KIRAN SHIVAJI PATIL	36	Assistant Professor	Male	M. Pharm	116	Yes	Yes	01-03-2011	 Regular
13	POPAT SONAPPA KUMBHAR	31	Assistant Professor	Male	M. Pharm	57	Yes	Yes	01-02-2016	 Regular
14	SAYALI DILIP POWAR	28	Assistant Professor	Female	M. Pharm	55	Yes	Yes	01-01-2016	 Regular
15	AJIT BABURAO PATIL	34	Assistant Professor	Male	M. Pharm	55	Yes	Yes	01-01-2016	 Regular
16	SWAPNIL SANJAY CHOPADE	28	Assistant Professor	Male	M. Pharm	17	Yes	Yes	01-06-2019	 Regular
17	PRITESH DEEPAK LOLE	29	Assistant Professor	Male	M.Tech	26	Yes	Yes	01-09-2018	 Visiting
18	MANASI SUHAS SHETE	26	Assistant Professor	Female	M. Pharm	43	Yes	Yes	06-09-2018	 Regular



National Institutional Ranking Framework

Ministry of Education

Government of India



(https://www.nirfindia.org)

HOME (HTTPS://WWW.NIRFINDIA.ORG/HOME)

ABOUT NIRF (HTTPS://WWW.NIRFINDIA.ORG/ABOUT)

PARAMETERS (HTTPS://WWW.NIRFINDIA.ORG/PARAMETER)

DOCUMENTS (HTTPS://WWW.NIRFINDIA.ORG/DOCUMENTS)

RANKING

FAQS (HTTPS://WWW.NIRFINDIA.ORG/FAQ.HTML)

NOTIFICATION/ADVT (HTTPS://WWW.NIRFINDIA.ORG/ADVERTISEMENT)

CONTACT (HTTPS://WWW.NIRFINDIA.ORG/CONTACT)

Welcome to Data Capturing System: PHARMACY

Institute Name: Shree Warana Vibhag Shikshan Mandal`s Tatyasaheb Kore Collge of Pharmacy, Warananagar (IR-P-S-16067)

Parameter-wise Score

TLR (100)	RPC (100)	GO (100)	OI (100)	PERCEPTION (100)
51.70	4.81	57.78	51.51	0.00

About Data Capturing System (DCS)

Important Notes

? Help-Desk

Supported Browser (JavaScript must be enabled in your browser). How to enable javascript?

- Mozilla Firefox (v49.0.1) [☐ (/Content/JSEnable/Firefox.pdf)]
- Google Chrome (v51.0) [戊(/Content/JSEnable/Chrome.pdf)]


You have submitted your data!

View Data (/Declaration/Agree/ViewDCSData)

Home | About NIRF | Parameters | Documents | Ranking | Notification/Advt | Contact

Copyright © 2019, National Institutional Ranking Framework (NIRF), 2019 MHRD. All rights reserved.

Supported Browsers @ 600

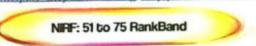




TATYASAHEB KORE COLLEGE OF PHARMACY

Warananagar, Tal: Panhala, Dist: Kolhapur, 416 113 (M.S.)
Phone: (02328) 223501, 223526, Fax: 223501; Website: www.tkcpdwarana.org

Email: principal@tkcpdwarana.org, tkcp.pc@unishivaji.ac.in



Dr. John Disouza Principal Hon. Dr. Vinayji V. Kore (Savkar)

President

Monday, 8th June 2018

Academic Audit Committee 2017

Committee Visit Date: 17/04/2018
Action taken report

ICT Learning tools

The heads of the departments and teachers are informed to make use of the ICT teachinglearning tools for a better teaching-learning process.

Reading room:

The Library committee discussion was made on the availability of the faculty room and necessary action for its arrangement.

Functional MoUs:

The Heads of the department and committees are informed to take the necessary steps to make MoUs functional.

GPAT and competitive exam result:

The head of the committee in charge of the GPAT and the competitive exam was informed to take the lead in arranging the seminar workshops and sessions for the GPAT and competitive exam.

MARANANAG

Mr. Kiran Patil

QAC Coordinator

Shree Warana Vibhag Shikshan Mandal's
TATYASAHEB KORE
COLLEGE OF PHARMACY

Warananagar, Tal.: Panhala, Dist.: Kolhapur, Maharashtra, India - 416113.

Approved by PCI, AICTE New Delhi Recognized by Govt. of Maharashtra Affiliated to Shivaji University, Kolhapur (SUK)



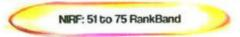
Shree Warana Vibhag Shikshan Mandal's

TATYASAHEB KORE COLLEGE OF PHARMACY

Warananagar, Tal: Panhala, Dist: Kolhapur, 416 113 (M.S.)

Phone: (02328) 223501, 223526, Fax: 223501; Website: www.tkcpdwarana.org

Email: principal@tkcpdwarana.org, tkcp.pc@unishivan.ac.in



Dr. John Disouza Principal Hon. Dr. Vinayji V. Kore (Savkar) President

Thursday, 6th June 2019

Academic Audit Committee 2018-19

Committee Visit Date: 09/05/2019

Action taken report

<u>ICT facilities:</u> ICT facilities in the classroom were decided to upgrade with the latest configuration of the ICT peripherals. The agenda is thought to be kept in the IQAC and GB meeting.

<u>Library:</u> The discussion was made on the availability of Digital library facilities including e-journals with the library committee members. Further, the automation in the library was taught to be upgraded with an ERP system.

<u>Faculty Recruitment:</u> The decision regarding faculty recruitment and human resources employment was thought to be discussed with management and kept on the agenda of the GB meeting.

Advanced learners and slow learners: The academic in charge and the subject teachers are informed to assess the learning levels of the students and further informed to organize special programs for the advanced learners and slow learners.

Organization of the Seminar, conference, and workshops: The discussion was made with the RR committee and IQAC committee to Organization of the seminar, conference, and workshops and to further increase the students and faculty participation.

University Merit List: The academic in charge and the subject teachers are informed to take additional efforts to enhance the result as well as the number of students on the university merit list.

Kiran Patil

Coordinator

MRANAN

Shree Warana Vibhag Shikshan Mandal's
TATYASAHEB KORE
COLLEGE OF PHARMACY

Warananagar, Tal.: Panhala, Dist.: Kothapur. Maharashtra, India - 416113.

Approved by PCI, AICTE New Delhi Recognized by Govt. of Maharashtra Affiliated to Shivaji University, Kolhapur (SUK)



Shree Warana Vibhag Shikshan Mandal's

TATYASAHEB KORE COLLEGE OF PHARMACY

Warananagar, Tal: Panhala, Dist: Kolhapur, 416 113 (M.S.)

Phone: (02328) 223501, 223526, Fax: 223501; Website: www.tkcpdwarana.org

Email: principal@tkcpdwarana.org. tkcp.pc@unishivaii.ac.in



Dr. John Disouza Principal Hon. Dr. Vinayji V. Kore (Savkar)
President

Tuesday, 10th December 2019

Academic Audit Committee 2019-20

Committee Visit Date: 26/10/2020

Action taken report

<u>Installation of projectors and Smartboard in the classroom:</u> It was decided with IQAC in charge and Academic in charge to upgrade the remaining classrooms with the projectors and Smartboard facilities in the classroom

<u>Library:</u> Library committee members were informed to take decisions regarding the upgradation of the library facilities with the advanced automated library management software.

<u>Faculty Recruitment:</u> The decision on recruiting faculty and employing human resources was thought to be discussed with management and kept on the agenda of the GB meeting.

Enhancing learning experiences through teaching pedagogy: The principal, IQAC in charge, and Academics in charge informed to subject teachers to implement the various students-centric methods in the teaching-learning process. Further, it was decided to organize teaching pedagogy workshops on the revised subjects.

<u>Participation in extension activities:</u> The academic in charge and the NSS coordinator decided to organize and participate in the extension activities with Govt. the organization, Non Govt. organisations, and programs, such as Swachh Bharat, Aids awareness, gender issues, etc.

<u>Financial Assistance to the students:</u> The principal, IQAC in charge, and Academics in charge decided to take the decision on financial Assistance to the students and thought to be discussed these concerns with management and kept them on the agenda of the GB meeting.

MARANA

Mr Kiran Patil

Shree Warana Vibhag Shikshan Mandal's
TATYASAHEB KORE
COLLEGE OF PHARMACY
Warananagar, Tal.: Panhala Distriction

Warananagar, Tal.: Panhala, Dist.: Kolhapur. Maharashtra, India - 416113.

Approved by PCI, AICTE New Delhi Recognized by Govt. of Maharashtra Affiliated to Shivaji University, Kolhapur (SUK)



Shree Warana Vibhag Shikshan Mandal's

TATYASAHEB KORE COLLEGE OF PHARMACY

Warananagar, Tal: Panhala, Dist: Kolhapur, 416 113 (M.S.)

Phone: (02328) 223501, 223526, Fax: 223501; Website: www.tkcpdwarana.org

Email: principal@tkcpdwarana.org, tkcp.pc@unishivaji.ac.in



Dr. John Disouza Principal

Hon. Dr. Vinayji V. Kore (Savkar) President

Saturday, 04th June 2022

Academic Audit Committee 2021-22

Committee Visit Date: 23/05/2022

Action taken report

Installation of projectors and Smartboard in the classroom

It was decided with IQAC in charge and Academic in charge to upgrade the remaining classrooms with the Smartboard facilities in the classroom thought to be discussed these concerns with management and kept them on the agenda of the IQAC meeting.

Library: The discussion was made by library committee members on automation in the library.

Faculty Recruitment: The principal, IQAC in charge, and academic in charge thought to take an effort to locate the good faculties and hire them for the forthcoming course implemented in the college.

University Merit List: The academic in charge and the subject teachers are informed to take additional efforts to enhance results as well as number of students on the university merit list.

Awards received for govt, and recognized bodies: The principal, IQAC in charge, and academic in charge thought to motivate the students and staff members to participate in various activities to get recognized at the national level.

GPAT and competitive exam result: The head of the committee in charge of the GPAT and the competitive exam was informed to take the lead in arranging the seminar workshops and sessions for the GPAT and competitive exam.

WARANANA

Coordinator

Shree Warana Vibhag Shikshan Mandal's TATYASAHEB KORF COLLEGE OF PHARMACY

Warananagar, Tal.: Panhala, Dist.: Kolhapur. Maharashtra, India - 416113.

Approved by PCI, AICTE New Delhi Recognized by Govt. of Maharashtra Affiliated to Shivaji University, Kolhapur (SUK)



Shree Warana Vibhag Shikshan Mandal's

TATYASAHEB KORE COLLEGE OF PHARMACY

Warananagar, Tal: Panhala, Dist: Kolhapur, 416 113 (M.S.)

Phone: (02328) 223501, 223526, Fax: 223501; Website: www.tkcpdwarana.org

Email: principal@tkcpdwarana.org. tkcp.pc@unishivaji.ac.in



Dr. John Disouza Principal Hon. Dr. Vinayji V. Kore (Savkar)

President

Date 23/06/22

Academic Audit Committee 2021-22

Committee Visit Date: 23/05/2022

Action taken report

Installation of projectors and Smartboard in the classroom

It was decided with IQAC in charge and Academic in charge to upgrade the remaining classrooms with the Smartboard facilities in the classroom thought to be discussed these concerns with management and kept them on the agenda of the IQAC meeting.

<u>Library:</u> The discussion was made by library committee members on automation in the library.

<u>Faculty Recruitment</u> The principal, IQAC in charge, and academic in charge thought to take an effort to locate the good faculties and hire them for the forthcoming course implemented in the college.

<u>University Merit List:</u> The academic in charge and the subject teachers are informed to take additional efforts to enhance the result as well as the number of students on the university merit list.

<u>Awards received for govt. and recognized bodies</u> The principal, IQAC in charge, and academic in charge thought to motivate the students and staff members to participate in various activities to get recognized at the national level.

GPAT and competitive exam result: The head of the committee in charge of the GPAT and the competitive exam was informed to take the lead in arranging the seminar workshops and sessions for the GPAT and competitive exam.

* WARANANA

Mr. Kiran Patil

IQAC Coordinator

Shree Warana Vibhag Shikshan Mandal's TATYASAHEB KORE COLLEGE OF PHARMACY

Warananagar, Tal.: Panhala, Dist.: Kolhapur. Maharashtra, India - 416113.

	Name of the College: Tatyasaheb Kore College of Pharmacy Warananagar
	Address: At & Post: Warananagar, Taluka: Panhala, Dist: Kolhapur. M. S. 416113
	Year of Establishment: 2004
	Telephone: STD Code: 02328 No.: 223501
	E Mail ID: tkcp.pc@unishivaji.ac.in
	Web Site : www.tkcpwarana.ac.in
	Type of Institute / College: Women's/Co-Education Location: Urban/Rural/Hill Area/Semi - Urban
	Status of University affiliation: Permanent/One Year/Two Year/Three Year
	UGC 2f Approval: 12b Approval:
	NAAC Accreditation Year & Grade:
	NIRF Year and Ranking:
2.	Name of Trust / Society: SHREE WARANA VIBHAG SHIKSHAN MANDAL Address: At & Post: Warananagar, Taluka: Panhala, Dist: Kolhapur. M. S. 416113
	Veer of establishment. 1964
	I cal of establishment,
	Telephone: STD Code: 02328 No.: 224030
	E Mail: aoswysm@gmail.com
	Web Site: www.tkcpwarana.ac.in
	Name of Academic Auditors:

Sr. No.	Name & affiliation	Signature
1.	Mr. S. A. Bandgar Ashekrao Mahe College Of Pharmay, Peth-Vadgaon	Jarde
2.	Mr. V. M. Pahil Ashokrao Mane College of Pharmay Peth-Vadgaion	mb.

Basic Information:

1. Details of programs offered by the college (Give data for current academic year)

Sr. No.	Program Level	Name of the Program/ Course	Duration	Entry Qualification	Medium of instruction	Sanctioned/ approved Student strength	No. of students admitted
1	Under- Graduate	B.Pharm	48 months	XII Science	English	60	57
2	Post-Graduate	M.Pharm	24 months	B.Pharm	English	30	30

2. Furnish the number of the students admitted to the college during this academic year.

	U	G	P	G
Categories	М	F	М	F
SC	3	3	4	3
ST	0	1	0	0
VTA	0	1	0	1
NTB	2	0	2	1
NTC	0	0	0	0
NTD	0	0	0	0
OBC	3	7	2	2
SEBC	0	0	0	0
EWS	0	0	0	0
General/Open	17	20	4	11

3. Details on students enrollment in the college during the current academic year:

UG	PG	Ph.D.	Total
57	30	00	87
00	00	00	00
00	00	00	00
00	00	00	00
57	30	00	87
	57 00 00 00	57 30 00 00 00 00 00 00	57 30 00 00 00 00 00 00 00 00 00 00

4. Course wise Faculty Information

Sr. No.	Name of Faculty Member	Designation	Qualification	Subject	Date of First Appointment	University Approval Letter No. & Date

(Note: Attach separate Sheet)

A: INPUT (80 Marks)

Infrastructure Information -

Sr. No	Criteria	Marks Allotted	Observation	Marks obtained
Class r	ooms			
1.	Adequate well-furnished class rooms as per University/Apex body norms • Required No.: -2- • Available No.: -3- Adequate – 10 Marks Less than Adequate – 05 Marks Not Adequate – 0 Marks	10	Yes	10
2.	Number of classrooms with ICT Facilities Above 50% facilities-10 Marks More than 25% facilities-05 Marks More than 10% - 02 Marks	10	Yes	5
Labora	tories			
1.	No. and Size of Laboratories as per University Norms/Apex body • Required No: -+6- • Available No: -+6- Adequate- 10 Marks Less than Adequate- 05 Marks Not Adequate – 00 Marks	10	Yer	10
2.	Laboratory equipment available as per University /Apex body norms Adequate- 05 Marks Less than Adequate- 03 Marks Not Adequate-00 Marks	5	Yes	5
3.	Computers available as per University/Apex body Norms. Adequate- 05 Marks Less than Adequate- 03 Marks Not Adequate-00 Marks	5	Yes	5
Library				
1.	Books in the library (1:5 Students: Books) A) Reference Text Books – 3 Marks B) Periodicals -1 Marks C) News papers -1 Marks)	5	Yes	5
2.	Journals i. International (Two each):2 Marks ii. National : (Two each): 2 Marks iii. E journals (Two each): 1 Mark	5	Yes	5

3.	Digital Library Facilities: (E Journals /CD's/ DVD's/ Infinite/ Delnet etc.) • Adequate – 5 Marks • Sufficient – 3 Marks • Insufficient – 00 Marks	5	Yes	05
5.	Library is automated Fully automated – 05 Marks Partially automated – 03 Marks	5	Yes	03
6.	Reading Room A) Student - 04 Marks B) Faculty - 02 Marks	6	Yes	04
Facul	ty			
1.	No. of required Teaching Faculty – A. 100% Appointment- 14 Marks B. 76% to 99% Appointment-10 Marks C. 51% to 75% Appointment- 8 Marks D. Below 50% Appointment- 00 Marks	14	Yes	10

B: PROCESS (200 MARKS)

Teaching-Learning and Evaluation -

Sr. No	Criteria	Mark Allotted	Observation	Marks obtained
1.	The institution assesses the learning levels of the students, after admission and organizes special programs for advanced learners and slow learners Advanced Learners Program :05 Marks Slow Learners Program : 05Marks	10	Yes	05
2.	Student centric methods, such as experiential learning, participative learning and problem solving methodologies etc. are used for enhancing learning experiences.	30	Yes	22
3.	Percentage of teachers using ICT for effective teaching with Learning Management Systems (LMS), E-learning resources etc. 96 % to 100% Teachers - 20 Marks 76 % to 95 % Teachers - 15 Marks 51% to 75 % Teachers - 10 Marks 26 % to 50 % Teachers - 05Marks 25 % & Less Teachers - 02 Marks	20	Yes	10
4.	Ratio of mentor to students for academic and stress related issues (Total Teacher: Total Students) (Mentor: Mentee) Mentor: Mentee Ratio (1:50) - 05 Marks Mentor: Mentee Ratio (1:75) - 03Marks Mentor: Mentee Ratio (1:100 & Above) - 02 Marks	5	Yes	05
5.	The Institution ensures effective curriculum delivery through a well planned and documented process Teaching Plan – 02 Marks Departmental meeting record for distribution of workload, timetable etc 01 Mark Feedback- 02 Marks	5	Yes	05
6.	Number of functional MoUs with institutions, industries etc. 05 MOU's-10 Marks	10	Yes	08
7.	Number of linkages for faculty exchange, student exchange, internship, field trip, on- the-job training, research, etc during the year (2 Mark for each activity) (Maximum 10 Marks)	10	Yes	08
3.	Percentage of students undertaking field projects / internships • 76% to 100% - 10 Marks • 51% to75% - 05Marks • 1% to 50% - 03 Marks	10	Yes	10
9.	Organization & Participation Technical Quiz / Seminar / Paper presentation /Project competition / Cultural events during this year. (Per Event 2 Mark) (Maximum 10 Marks)	10	Yes	10

10,	Number of extension and outreach programs conducted in collaboration with industry, community and Non - Government Organizations through NSS/NCC/Red cross/YRC etc., during the year (Number of extension and outreach programs conducted) (2 Mark per activity)(Maximum 10 Marks)	10	Yes	10
11.	Percentage of students participating in extension activities with Government Organizations, Non-Government Organizations and programs such as Swachh Bharat, Aids Awareness, Gender Issue, etc. during the year 1% to 25% - 04 Marks 26 % to 50% - 10Marks 11 to 75% - 12 Marks 76% to 100% - 15 Marks	15	Yes	12
12.	Use of Learning Management System	5	No	00
13.	Contribution in Lead College Scheme 1. By college as Participant - 05 Marks 2. By College as Conducting authority - 03 Marks	5	Yes	05
14.	Participation of University sponsored schemes at college level	5	Yes	05

Research -

Sr. No	Criteria	Mark allotted	Observation	Marks obtained
1.	Organizing workshops / seminars	10	Yes	07
2.	Leave and other incentives provided to teachers for research	5	Yes	04
3.	Workshops / seminars organized during this year for inculcating research habits amongst students	10	Yes	06
4.	Research competitions, quiz etc. organized for students during this years	5	Yes	04
5.	Participation of students inresearch events like Avishkar etc.	10	Yes	06
6.	Financial assistants provided to students for research activities from the institution.	5	Yer	03
7.	Participation in SUK sponsor research Scheme	5	Yes	03

C: OUTPUT (120 MARKS)

Sr. No	Criteria	Mark allotted	Observation	Marks obtained
1.	Average result of final year of last year. 91% to 100% Result - 10 Marks 81% to 90 % Result-08 Marks 71% to 80% Result-06 Marks 61% to 70% Result- 04 Marks 60% & Below Result- 02 marks	10	Yes	10
2.	No. of students passed in first class and above in final year(last year) - 71% to 100 %- 10 Marks - 51% to 70% - 07Marks - 26% to -50% - 05 Marks - 25% & Below - 02 Marks	10	Yes	10
3.	No. of students in University merit list in final year (last year)	10	Yes	02
4.	Percentage of students qualifying in state/ national/ international level examinations during the year (e.g.: GATE/GPAT/ GMAT/ CAT/ GRE/TOEFL/Civil Services/State government examinations)	15	No	00
5.	Percentage of placement of outgoing students during the lastyear • 31 % To 100% - 05 Marks • 21 to 30% - 03 Marks • 11 to 20 % - 02 Marks • 1 to 10% - 01 Marks	5	Yes	05
6.	Number of research papers published in the Journals during this year Per Paper 2 Mark.	20	Yes	16,
7.	Books and chapters in edited volumes / books published, and papers in national / international conference-proceedings during this year.	10	Tes	04
8.	No. of papers presented in symposium / workshop / conference / seminar in this year.	20	Yes	20
9.	No. of Faculties contributed as resource persons at QIP/symposium /workshop / conference / seminar in this year.	10	Yes	04
10	Number of awards and recognition received by faculty fromGovernment /recognized bodies during this year	10	Yes	66,

Guidelines for Grade: 81% and Above = A+ 71% to 80 % = A 61% to 70 % = B 51% to 60 % =C 50 % & Below = D

Total Marks Obtained: (Out of 400):

292

Grade Obtained:

73%

Mr. S. A. Bandgar Name and Sign & Date 7/4/18

Academic Auditor

Mrs. V.M. Patil 27th April 2018.

Academic Auditor

1.	Name of the College: Tatyasaheb Kore College of Pharmacy Warananagar Address: At & Post: Warananagar, Taluka: Panhala, Dist: Kolhapur. M. S. 416113
	Year of Establishment: 2004 Telephone: STD Code: 02328 No.: 223501 E Mail ID: tkcp.pc@unishivaji.ac.in Web Site: www.tkcpwarana.ac.in Type of Institute / College: Women's/Co-Education
	Location: Urban/Rural/Hill Area/Semi -Urban Status of University affiliation: Permanent/One Year/Two Year/Three Year UGC 2f Approval: 12b Approval: NAAC Accreditation Year & Grade: NBA Accreditation Year & Grade: NIRF Year and Ranking: .2017 (51-75)
2.	Name of Trust / Society: SHREE WARANA VIBHAG SHIKSHAN MANDAL Address: At & Post: Warananagar, Taluka: Panhala, Dist: Kolhapur. M. S. 416113 Year of establishment: 1964 Telephone: STD Code: 02328 No.: 224030 E Mail: aoswysm@gmail.com Web Site: www.tkcpwarana.ac.in

3. Name of Academic Auditors:

Sr. No.	Name & affiliation	Signature
1.	Mr. P. S. Pahil Ashokrao Mane College of Pharmay, Peth. Nadgaan	Jan.
2.	Mr. R.B. Chotane Ashokrao Mane College of Pharmay, Peth-Vadzaan	AB -

Basic Information:

1. Details of programs offered by the college (Give data for current academic year)

Sr. No.	Program Level	Name of the Program/ Course	Duration	Entry Qualification	Medium of instruction	Sanctioned/ approved Student strength	No. of students admitted
1	Under- Graduate	B.Pharm	48 months	XII Science	English	60	58
2	Post-Graduate	M.Pharm	24 months	B.Pharm	English	30	23
3	Ph.D.	Ph D	36 months	M.Pharm	English	10	08

2. Furnish the number of the students admitted to the college during this academic year.

	U	G	P	G
Categories	М	F	М	F
SC	02	02	03	02
ST	01	00	00	00
VTA	01	00	00	00
NTB	00	01	00	01
NTC	00	03	00	00
NTD	00	00	00	00
OBC	12	03	02	03
SEBC	00	00	00	00
EWS	00	00	00	00
General/Open	19	14	05	07

3. Details on students enrollment in the college during the current academic year:

Type of students	UG	PG	Ph.D.	Total
Students from the same state where the college is located	58	23	08	89
Students from other states of India	00	00	00	00
NRI students	00	00	00	00
Foreign students	00	00	00	00
Total	58	23	08	89

4. Course wise Faculty Information

Sr. No.	Name of Faculty Member	Designation	Qualification	Subject	Date of First Appointment	University Approval Letter No. & Date

(Note: Attach separate Sheet)

A: INPUT (80 Marks)

Infrastructure Information -

Sr. No	Criteria	Marks Allotted	Observation	Marks obtained
Class re	ooms			
i.	Adequate well-furnished class rooms as per University/Apex body norms Required No.: Available No.: Adequate – 10 Marks Less than Adequate – 05 Marks Not Adequate – 0 Marks	10	Yes	10
2.	Number of classrooms with ICT Facilities Above 50% facilities-10 Marks More than 25% facilities-05 Marks More than 10 % - 02 Marks	10	Tes	07
Labora	tories			
l.	No. and Size of Laboratories as per University Norms/Apex body Required No:	10	Tes	100
2.	Laboratory equipment available as per University /Apex body norms Adequate- 05 Marks Less than Adequate- 03 Marks Not Adequate-00 Marks	5	Mes	p5
3.	Computers available as per University/Apex body Norms. Adequate- 05 Marks Less than Adequate- 03 Marks Not Adequate-00 Marks	5	405	05
Librar	V.			
1.	Books in the library (1:5 Students: Books) A) Reference Text Books – 3 Marks B) Periodicals -1 Marks C) News papers -1 Marks)	5	425	05
2.	Journals i. International (Two each):2 Marks ii. National : (Two each): 2 Marks iii. E journals (Two each): 1 Mark	5	tes	05

3.	Digital Library Facilities: (E Journals /CD's/ DVD's/ Infinite/ Delnet etc.) • Adequate – 5 Marks • Sufficient- 3 Marks • Insufficient – 00 Marks	5	705	oh
5.	Library is automated Fully automated – 05 Marks Partially automated – 03 Marks	5	yes	03
6.	Reading Room A) Student - 04 Marks B) Faculty – 02 Marks	6	Mes	04
Facu				
1.	No. of required Teaching Faculty – A. 100% Appointment- 14 Marks B. 76% to 99% Appointment-10 Marks C. 51% to 75% Appointment- 8 Marks D. Below 50% Appointment- 00 Marks	14	Yes	10

B: PROCESS (200 MARKS)

Teaching-Learning and Evaluation -

Sr.	Criteria	Mark Allotted	Observation	Marks obtained
1.	The institution assesses the learning levels of the students, after admission and organizes special programs for advanced learners and slow learners Advanced Learners Program :05 Marks Slow Learners Program :05Marks	10	ges -	06
2.	Student centric methods, such as experiential learning, participative learning and problem solving methodologies etc. are used for enhancing learning experiences.	30	Hes	24
3.	Percentage of teachers using ICT for effective teaching with Learning Management Systems (LMS), E-learning resources etc. 96 % to 100% Teachers - 20 Marks 76 % to 95 % Teachers - 15 Marks 51% to 75 % Teachers - 10 Marks 26 % to 50 % Teachers - 05Marks 25 % & Less Teachers - 02 Marks	20	405	18
4.	Ratio of mentor to students for academic and stress related issues (Total Teacher: Total Students) (Mentor: Mentee) Mentor: Mentee Ratio (1:50) - 05 Marks Mentor: Mentee Ratio (1:75) - 03Marks Mentor: Mentee Ratio (1:100 & Above) - 02 Marks	5	7.25	05
5.	The Institution ensures effective curriculum delivery through a well planned and documented process Teaching Plan – 02 Marks Departmental meeting record for distribution of workload, timetable etc 01 Mark Feedback- 02 Marks	5	7.05	p5
6.	Number of functional MoUs with institutions, industries etc. 05 MOU's-10 Marks	10	405	06
7.	Number of linkages for faculty exchange, student exchange, internship, field trip, on- the-job training, research, etc during the year (2 Mark for each activity) (Maximum 10 Marks)	10	-fes	06
8.	Percentage of students undertaking field projects / internships • 76% to 100% - 10 Marks • 51% to75% - 05Marks • 1% to 50% - 03 Marks	10	Les	10
9.	Organization & Participation Technical Quiz / Seminar / Paper presentation /Project competition / Cultural events during this year. (Per Event 2 Mark) (Maximum 10 Marks)	10	yes	80

10.	Number of extension and outreach programs conducted in collaboration with industry, community and Non - Government Organizations through NSS/NCC/Red cross/YRC etc., during the year (Number of extension and outreach programs conducted) (2 Mark per activity)(Maximum 10 Marks)	10	705	IP
11.	Percentage of students participating in extension activities with Government Organizations, Non-Government Organizations and programs such as Swachh Bharat, Aids Awareness, Gender Issue, etc. during the year 1% to 25% - 04 Marks 26 % to 50% - 10Marks 51 to 75% - 12 Marks 76% to 100% - 15 Marks	15	Yes	15
12.	Use of Learning Management System	5	yes	01
13.	Contribution in Lead College Scheme 1. By college as Participant - 05 Marks 2. By College as Conducting authority - 03 Marks	5	ges	04
14.	Participation of University sponsored schemes at college level	5	TRES	03

Research -

Sr. No	Criteria	Mark allotted	Observation	Marks obtained
1.	Organizing workshops / seminars	10	Tes	P6
2.	Leave and other incentives provided to teachers for research	5	ye5	03
3.	Workshops / seminars organized during this year for inculcating research habits amongst students	10	705	07
4.	Research competitions, quiz etc. organized for students during this vears	5	Tes	02
5.	Participation of students inresearch events like Avishkar etc.	10	7.5	10
6.	Financial assistants provided to students for research activities from the institution.	5	Tes	\$3
7.	Participation in SUK sponsor research Scheme	5	Yes	05

C: OUTPUT (120 MARKS)

Sr. No	Criteria	Mark allotted	Observation	Marks obtained
1.	Average result of final year of last year. 91% to 100% Result - 10 Marks 81% to 90 % Result-08 Marks 71% to 80% Result-06 Marks 61% to 70% Result- 04 Marks 60% & Below Result- 02 marks	10	7.85	10
2.	No. of students passed in first class and above in final year(last year) - 71% to 100 %- 10 Marks - 51% to 70% - 07Marks - 26% to -50% - 05 Marks - 25% & Below - 02 Marks	10	Mes	10
3.	No. of students in University merit list in final year (last year)	10	7.5	04
4.	Percentage of students qualifying in state/ national/ international level examinations during the year (e.g.: GATE/GPAT/ GMAT/ CAT/ GRE/TOEFL/Civil Services/State government examinations)	15	Tes	80
5.	Percentage of placement of outgoing students during the lastyear 11 to 20 % - 02 Marks 1 to 10% - 01 Marks 1 to 10% - 01 Marks	5	ges	05
6.	Number of research papers published in the Journals during this year Per Paper 2 Mark.	20	Tes	18
7.	Books and chapters in edited volumes / books published, and papers in national / international conference-proceedings during this year.	10	-pes	06
8.	No. of papers presented in symposium / workshop / conference / seminar in this year.	20	4e5	16
9.	No. of Faculties contributed as resource persons at QIP/symposium /workshop / conference / seminar in this year.	10	7RS	P5
10	Number of awards and recognition received by faculty fromGovernment /recognized bodies during this year	10	705	07

Guidelines for Grade: 81% and Above = A+ 71% to 80 % = A 61% to 70 % = B 51% to 60 % =C 50 % & Below = D

Total Marks Obtained: (Out of 400): 314

Grade Obtained: A

mr. p. s. Patil Name and Sign & Date

Academic Auditor

Mr. A. B. Whotane 9/5/19 Name and Sign & Date

Academic Auditor

1.	Name of the College: Tatyasaheb Kore College of Pharmacy Warananagar Address: At & Post: Warananagar, Taluka: Panhala, Dist: Kolhapur. M. S. 41611
	Year of Establishment: 2004 Telephone: STD Code: 02328 No.: 223501 E Mail ID: tkcp.pc@unishivaji.ac.in
	Web Site: www.tkcpwarana.ac.in Type of Institute / College: Women's/Co-Education Location: Urban/Rural/Hill Area/Semi -Urban Status of University affiliation: Permanent/One Year/Two Year/Three Year
	UGC 2f Approval: 12b Approval: NAAC Accreditation Year & Grade: NBA Accreditation Year & Grade: NIRF Year and Ranking: .2017 and 2018 (51-75)
2.	SHPEE WARANA VIRHAG SHIKSHAN MANDAI
	Year of establishment: 1964 Telephone: STD Code: 02328 No.: 224030 E Mail: aoswvsm@gmail.com Web Site: www.tkcpwarana.ac.in

3. Name of Academic Auditors:

Sr. No.	Name & affiliation	Signature
1.	Mos. S.B. Sutar Ashokrae Mane college of pharmacy, pethrodgaen	Assuer
2.	Mr. V. R. Phole Ashokroo Mane College Of Pharmay Pothvadgaan	ett.

Basic Information:

1. Details of programs offered by the college (Give data for current academic year)

Sr. No.	Program Level	Name of the Program/ Course	Duration	Entry Qualificatio	Medium of instruction	Sanctioned/ approved Student strength	No. of students admitted
1	Under- Graduate	B. Pharm	48 Month	XII Science	English	60	69
2	Post-Graduate	M. Pharm	24 Months	B. Pharm	English	30	26
3	Ph.D.	Ph.D.	36 Months	M. Pharm	English	10	01

2. Furnish the number of the students admitted to the college during this academic year.

	U	G	P	G
Categories	M	F	M	F
SC	00	00	01	04
ST	01	01	00	00
VTA	02	00	00	00
NTB	00	01	00	00
NTC	03	01	01	02
NTD	00	00	01	00
OBC	06	07	01	04
SEBC	09	04	01	01
EWS	02	00	00	01
General/Open	08	06	02	07

3. Details on students enrollment in the college during the current academic year:

UG	PG	Ph.D.	Total
51	26	01	78
00	00	00	00
00	00	00	00
00	00	00	00
51	26	01	78
	51 00 00 00	51 26 00 00 00 00 00 00	51 26 01 00 00 00 00 00 00 00 00 00

4. Course wise Faculty Information

Sr. No.	Name of Faculty Member	Designation	Qualification	Subject	Date of First Appointment	University Approval Letter No. & Date

(Note: Attach separate Sheet)

A: INPUT (80 Marks)

Infrastructure Information -

Sr. No	Criteria	Marks Allotted	Observation	Marks obtained
Class re	noms			
	Adequate well-furnished class rooms as per University/Apex body norms Required No.: 2.3 Available No.: 2.5 Adequate – 10 Marks Less than Adequate – 05 Marks Not Adequate – 0 Marks	10	yes	10
2.	Number of classrooms with ICT Facilities Above 50% facilities-10 Marks More than 25% facilities-05 Marks More than 10 % - 02 Marks	10	PCS	08
Labor	atories	10		
1.	No. and Size of Laboratories as per University Norms/Apex body Required No:\-6- Available No:\-6 Adequate- 10 Marks Less than Adequate- 05 Marks Not Adequate - 00 Marks	10	40)	10
2.	Laboratory equipment available as per University /Apex body norms Adequate- 05 Marks Less than Adequate- 03 Marks Not Adequate-00 Marks	5	401	05
3.	Computers available as per University/Apex body Norms. Adequate- 05 Marks Less than Adequate- 03 Marks Not Adequate- 00 Marks	5	40)	05
Libra	ary	5		
1.	Books in the library (1:5 Students: Books) A) Reference Text Books – 3 Marks B) Periodicals -1 Marks C) News papers -1 Marks)		res	05
2.	Journals i. International (Two each):2 Marks ii. National : (Two each): 2 Marks iii. E journals (Two each): 1 Mark	5	Yes	05

3.	Digital Library Facilities: (E Journals /CD's/ DVD's/ Infinite/ Delnet etc.) • Adequate – 5 Marks • Sufficient – 3 Marks • Insufficient – 00 Marks	5	70	04
5.	Library is automated Fully automated – 05 Marks Partially automated – 03 Marks	5	70	03
6.	Reading Room A) Student - 04 Marks B) Faculty - 02 Marks	6	yes	06
Facu 1.	No. of required Teaching Faculty – A. 100% Appointment- 14 Marks B. 76% to 99% Appointment-10 Marks C. 51% to 75% Appointment- 8 Marks D. Below 50% Appointment- 00 Marks	14	701	10

B: PROCESS (200 MARKS)

Teaching-Learning and Evaluation -

Sr.	Criteria	Mark Allotted	Observation	Marks obtained
No I.	The institution assesses the learning levels of the students, after admission and organizes special programs for advanced learners and slow learners Advanced Learners Program :05 Marks Slow Learners Program :05 Marks	10	49	08
2.	Student centric methods, such as experiential learning, participative learning and problem solving methodologies etc. are used for enhancing learning experiences.	30	49	24
3.	Percentage of teachers using ICT for effective teaching with Learning Management Systems (LMS), E-learning resources etc. 96 % to 100% Teachers - 20 Marks 76 % to 95 % Teachers - 15 Marks 51% to 75 % Teachers - 10 Marks 26 % to 50 % Teachers - 05Marks 25 % & Less Teachers - 02 Marks	20	70)	15
4.	Ratio of mentor to students for academic and stress related issues (Total Teacher: Total Students) (Mentor: Mentee) Mentor: Mentee Ratio (1:50) - 05 Marks Mentor: Mentee Ratio (1:75) - 03Marks Mentor: Mentee Ratio (1:100 & Above) - 02 Marks	5	40)	05
5.	The Institution ensures effective curriculum delivery through a well planned and documented process Teaching Plan – 02 Marks Departmental meeting record for distribution of workload, timetable etc 01 Mark Feedback- 02 Marks	5	40	05
6.	Number of functional MoUs with institutions, industries etc. 05 MOU's-10 Marks	10	res	oF
7.	Number of linkages for faculty exchange, student exchange, internship, field trip, on- the-job training, research, etc during the year (2 Mark for each activity) (Maximum 10 Marks)		Yes	08
8.	Percentage of students undertaking field projects / internships • 76% to 100% - 10 Marks • 51% to 75% - 05 Marks • 1% to 50% - 03 Marks	10	70	10
9.	Organization & Participation Technical Quiz / Seminar / Paper presentation / Project competition / Cultural events during this year. (Per Event 2 Mark) (Maximum 10 Marks)	10	40,	08

10.	Number of extension and outreach programs conducted in collaboration with industry, community and Non - Government Organizations through NSS/NCC/Red cross/YRC etc., during the year (Number of extension and outreach programs conducted) (2 Mark per activity)(Maximum 10 Marks)	10	49	07
11.	Percentage of students participating in extension activities with Government Organizations, Non-Government Organizations and programs such as Swachh Bharat, Aids Awareness, Gender Issue, etc. during the year 1% to 25% - 04 Marks 26 % to 50% - 10Marks 51 to 75% - 12 Marks 76% to 100% - 15 Marks	15	yes	12
12.	Use of Learning Management System	5	703	05
13.	Contribution in Lead College Scheme 1. By college as Participant - 05 Marks 2. By College as Conducting authority - 03 Marks	5	40	20
14.	Participation of University sponsored schemes at college level	5	79	05

Research -

Sr. No	Criteria	Mark allotted	Observation	Marks obtained
1.	Organizing workshops / seminars	10	yes	06
2.	Leave and other incentives provided to teachers for research	5	74	03
3.	Workshops / seminars organized during this year for inculcating research habits amongst students	10	79	04
4.	Research competitions, quiz etc. organized for students during this years	5	401	02
5.	Participation of students inresearch events like Avishkar etc.	10	703	07
6.	Financial assistants provided to students for research activities from the institution.	5	res	02
7.	Participation in SUK sponsor research Scheme	5	yes.	03

C: OUTPUT (120 MARKS)

Sr. No	Criteria	Mark allotted	Observation	Marks obtained
1.	Average result of final year of last year. 91% to 100% Result - 10 Marks 81% to 90 % Result-08 Marks 71% to 80% Result-06 Marks 61% to 70% Result- 04 Marks 60% & Below Result- 02 marks	10	Yes	10
2.	No. of students passed in first class and above infinal year(last year) - 71% to 100 %- 10 Marks - 51% to 70% - 07 Marks - 26% to -50% - 05 Marks - 25% & Below - 02 Marks	10	40	(0
3.	No. of students in University merit list in finalyear (last year)	10	40	02
4.	Percentage of students qualifying in state/ national/ international level examinations during the year (e.g.: GATE/GPAT/ GMAT/ CAT/ GRE/TOEFL/Civil Services/State government examinations)	15	yes	10
5.	Percentage of placement of outgoing studentsduring the last year • 31 % To 100% - 05 Marks • 21 to 30% - 03 Marks • 11 to 20 % - 02 Marks • 1 to 10% - 01 Marks	5	Tes	05
6.	Number of research papers published in the Journals during this year Per Paper 2 Mark.	20	Pes	20
7.	Books and chapters in edited volumes / books published, and papers in national / international conference-proceedings during this year.	10	ND,	00
8.	No. of papers presented in symposium / workshop / conference / seminar in thisyear.	20	yes	10
9.	No. of Faculties contributed as resource persons at QIP/symposium /workshop / conference / seminar in this year.	10	Yes	05
10	Number of awards and recognition received byfaculty from Government /recognized bodies during this year	10	yes	05

Guidelines for Grade:

81% and Above = A+

71% to 80 % = A

61% to 70 % = B

51% to 60 % =C

50 % & Below = D

Total Marks Obtained: (Out of 400): 295/400, 74.75 1/.

Grade Obtained: " A"

Name and Sign & Date act 2020

Academic Auditor

Name and Sign & Date October 2020

Academic Auditor

1.	Name of the College: Tatyasaheb Kore College of Pharmacy Warananagar Address: At & Post: Warananagar, Taluka: Panhala, Dist: Kolhapur. M. S. 416113
	Year of Establishment: 2004
	Telephone: STD Code: 02328 No.: 223501
	E Mail ID: tkcp.pc@unishivaji.ac.in
	Web Site : www.tkcpwarana.ac.in Type of Institute / College: Women's/Co-Education
	Location: Urban/Rural/Hill Area/Semi -Urban
	Status of University affiliation: Permanent/One Year/Two Year/Three Year
	UGC 2f Approval:
	NAAC Accreditation Year & Grade:
	NBA Accreditation Year & Grade: NIRF Year and Ranking: .2017 and 2018 (51-75)
2.	Name of Trust / Society: SHREE WARANA VIBHAG SHIKSHAN MANDAL Address: At & Post: Warananagar, Taluka: Panhala, Dist: Kolhapur. M. S. 416113
	Year of establishment: 1964
	Telephone: STD Code: 02328 No.: 224030
	E Mail: aoswysm@gmail.com
	Web Site: www.tkcpwarana.ac.in

3. Name of Academic Auditors:

Sr. No.	Name & affiliation	Signature
1.	Mr. P. B. Pahil Ashokrao Mane College of Pharmay, Peth-Nadsaan	Smart.
2.	Mr. P. N. chougule Asholargo Mane College of Pharman, Peth-Vadgacon	Tochong S:

Basic Information:

1. Details of programs offered by the college (Give data for current academic year)

Sr. No.	Program Level	Name of the Program/ Course	Duration	Entry Qualification	Medium of instruction	Sanctioned/ approved Student strength	No. of students admitted
1	Under- Graduate	B. Pharm	48 Month	XII Science	English	60	65
2	Post-Graduate	M. Pharm	24 Months	B. Pharm	English	30	28
3	Ph.D.	Ph.D.	36 Months	M. Pharm	English	10	00

2. Furnish the number of the students admitted to the college during this academic year.

	U	G	P	G
Categories	М	F	М	F
SC	01	04	04	00
ST	01	00	00	00
VTA	00	00	00	00
NTB	02	00	01	00
NTC	01	01	00	02
NTD	00	00	00	00
OBC	10	06	03	03
SEBC	00	00	00	00
EWS	00	03	01	01
General/Open	15	19	04	09
TFWS	00	02	00	00

3. Details on students enrollment in the college during the current academic year:

Type of students	UG	PG	Ph.D.	Total
Students from the same state where the college is located	65	28	00	93
Students from other states of India	00	00	00	00
NRI students	00	00	00	00
Foreign students	00	00	00	00
Total	65	28	00	93

4. Course wise Faculty Information

Sr. No.	Name of Faculty Member	Designation	Qualification	Subject	Date of First Appointment	University Approval Letter No. & Date

(Note: Attach separate Sheet)

A: INPUT (80 Marks)

Infrastructure Information -

Sr. No	Criteria	Marks Allotted	Observation	Marks obtained
Class re	ooms			
1.	Adequate well-furnished class rooms as per University/Apex body norms Required No.: 2.2 Available No.: 0.3 Adequate – 10 Marks Less than Adequate – 05 Marks Not Adequate – 0 Marks	10	Yes	10
2.	Number of classrooms with ICT Facilities Above 50% facilities-10 Marks More than 25% facilities-05 Marks More than 10 % - 02 Marks	10	Yes	05
Labora	tories			
1.	No. and Size of Laboratories as per University Norms/Apex body • Required No: -16- • Available No: -16- Adequate- 10 Marks Less than Adequate- 05 Marks Not Adequate – 00 Marks	10	Jes	10
2.	Laboratory equipment available as per University /Apex body norms Adequate- 05 Marks Less than Adequate- 03 Marks Not Adequate-00 Marks	5	Yes	05
3.	Computers available as per University/Apex body Norms. Adequate- 05 Marks Less than Adequate- 03 Marks Not Adequate-00 Marks	5	Yes	05
Librai	¥.			
1.	Books in the library (1:5 Students: Books) A) Reference Text Books – 3 Marks B) Periodicals -1 Marks C) News papers -1 Marks)	5	yes	05
2.	Journals i. International (Two each):2 Marks ii. National : (Two each): 2 Marks iii. E journals (Two each): 1 Mark	5	Yes	05

3.	Digital Library Facilities: (E Journals /CD's/ DVD's/ Infinite/ Delnet etc.) • Adequate – 5 Marks • Sufficient- 3 Marks • Insufficient – 00 Marks	5	Yes	05
5.	Library is automated Fully automated — 05 Marks Partially automated — 03 Marks	5	yes	03
6.	Reading Room A) Student - 04 Marks B) Faculty – 02 Marks	6	yes	06
Facu	lty	1.4		
Ι.	No. of required Teaching Faculty – A. 100% Appointment- 14 Marks B. 76% to 99% Appointment-10 Marks C. 51% to 75% Appointment- 8 Marks D. Below 50% Appointment- 00 Marks	14	yes	10

B: PROCESS (200 MARKS)

Teaching-Learning and Evaluation -

Sr.	Criteria			Marks obtained
No l.	The institution assesses the learning levels of the students, after admission and organizes special programs for advanced learners and slow learners Advanced Learners Program :05 Marks Slow Learners Program :05 Marks	10	Jes	05
2.	Student centric methods, such as experiential learning, participative learning and problem solving methodologies etc. are used for enhancing learning experiences.	30	yes	24
3.	Percentage of teachers using ICT for effective teaching with Learning Management Systems (LMS), E-learning resources etc. 96 % to 100% Teachers - 20 Marks 76 % to 95 % Teachers - 15 Marks 51% to 75 % Teachers - 10 Marks 26 % to 50 % Teachers - 05Marks 25 % & Less Teachers - 02 Marks	20	yes	15
4.	Ratio of mentor to students for academic and stress related issues (Total Teacher: Total Students) (Mentor: Mentee) Mentor: Mentee Ratio (1:50) - 05 Marks Mentor: Mentee Ratio (1:75) - 03Marks Mentor: Mentee Ratio (1:100 & Above) - 02 Marks	5	Jes	05
5.	The Institution ensures effective curriculum delivery through a well planned and documented process Teaching Plan – 02 Marks Departmental meeting record for distribution of workload, timetable etc 01 Mark Feedback- 02 Marks	5	Jes	05
6.	Number of functional MoUs with institutions, industries etc. 05 MOU's-10 Marks	10	Yes	07
7.	Number of linkages for faculty exchange, student exchange, internship, field trip, on- the-job training, research, etc during the year (2 Mark for each activity) (Maximum 10 Marks)		Jes	08
8.	Percentage of students undertaking field projects / internships • 76% to 100% - 10 Marks • 51% to75% - 05Marks • 1% to 50% - 03 Marks	10	Yes	10
9.	Organization & Participation Technical Quiz. Seminar / Paper presentation /Project competition / Cultural events during this year. (Per Event 2 Mark) (Maximum 10 Marks)	3.	yes	06

0.	Number of extension and outreach programs conducted in collaboration with industry, community and Non - Government Organizations through NSS/NCC/Red cross/YRC etc., during the year (Number of extension and outreach programs conducted) (2 Mark per activity)(Maximum 10 Marks)	10	Jes	08
11.	Percentage of students participating in extension activities with Government Organizations, Non-Government Organizations and programs such as Swachh Bharat, Aids Awareness, Gender Issue, etc. during the year 1% to 25% - 04 Marks 26% to 50% - 10Marks 51 to 75% - 12 Marks 76% to 100% - 15 Marks	15	Jes	12
12.	Use of Learning Management System	5	Jes	05
13.	Contribution in Lead College Scheme 1. By college as Participant - 05 Marks 2. By College as Conducting authority - 03 Marks	5	Yes	05
14.	c Halamaita enoncored	5	yes	05

Research -

Sr. No	Criteria	Mark allotted	Observation	Marks obtained
1.	Organizing workshops / seminars	10	yes	08
202	Leave and other incentives provided to	5	yes	05
2.	teachers for research	View 1	100	00
3.	Workshops / seminars organized during this year for inculcating research habits amongst students	10	yes	07
4.	Research competitions, quiz etc. organized for students during this years	5	No Jes	00
5.	Participation of students inresearch events like Avishkar etc.	10	Jes	08
6.	Financial assistants provided to students for research activities from the institution.	5	Jes	02
7.	Participation in SUK sponsor research Scheme	5	Jes	03

C: OUTPUT (120 MARKS)

Sr. No	Criteria	Mark allotted	Observation	Marks obtained
1.	Average result of final year of last year. 91% to 100% Result - 10 Marks 81% to 90 % Result-08 Marks 71% to 80% Result-06 Marks 61% to 70% Result- 04 Marks 60% & Below Result- 02 marks	10	Yes	10
2.	No. of students passed in first class and above infinal year(last year) - 71% to 100 %- 10 Marks - 51% to 70% - 07 Marks - 26% to -50% - 05 Marks - 25% & Below - 02 Marks	10	yes	10
3.	No. of students in University merit list in finalyear (last year)	10	Jes	02
4.	Percentage of students qualifying in state/ national/ international level examinations during the year (e.g.: GATE/GPAT/ GMAT/ CAT/ GRE/TOEFL/Civil Services/State government examinations)	15	Yes	07
5.	Percentage of placement of outgoing studentsduring the last year • 31 % To 100% - 05 Marks • 21 to 30% - 03 Marks • 11 to 20 % - 02 Marks • 1 to 10% - 01 Marks	5	Jes	05
6.	Number of research papers published in the Journals during this year Per Paper 2 Mark.	20	Jes	20
7.	Books and chapters in edited volumes / books published, and papers in national / international conference-proceedings during this year.	10	Jes	04
8.	No. of papers presented in symposium / workshop / conference / seminar in thisyear.	20	Yes	12
9.	No. of Faculties contributed as resource persons at QIP/symposium /workshop / conference / seminar in this year.	10	Jes Jes	04
10	Number of awards and recognition received byfaculty from Government /recognized bodies during this year	10	Yes	04

Guidelines for Grade: 81% and Above = A+ 71% to 80% = A 61% to 70% = B 51% to 60% = C

50 % & Below = D

Total Marks Obtained: (Out of 400): 300/400 75%

Grade Obtained: A

Name and Sign & Date 5 July 21

Academic Auditor

Mars. P. N. Chougule Name and Sign & Date 15th July 2221

Academic Auditor

1.	Name of the College: Tatyasaheb Kore College of Pharmacy Warananagar Address: At & Post: Warananagar, Taluka: Panhala, Dist: Kolhapur. M. S. 41611
	Year of Establishment: 2004
	Telephone: STD Code: 02328 No.: 223501 E Mail ID: tkcp.pc@unishivaji.ac.in
	Web Site : www.tkcpwarana.ac.in
	Type of Institute / College: Women's/Co-Education Location: Urban/Rural/Hill Area/Semi - Urban
	Status of University affiliation: Permanent/One Year/Two Year/Three Year
	UGC 2f Approval: 12b Approval:
	NAAC Accreditation Year & Grade:
	NBA Accreditation Year & Grade:
	NIRF Year and Ranking: .2017, 2018 (51-75); 2021 (75-100)
2.	Name of Trust / Society: SHREE WARANA VIBHAG SHIKSHAN MANDAL Address: At & Post: Warananagar, Taluka: Panhala, Dist: Kolhapur. M. S. 416113
	Year of establishment: 1964
	Telephone: STD Code: 02328 No.: 224030
	E Mail: aoswysm@gmail.com
	Web Site: www.tkcpwarana.ac.in

3. Name of Academic Auditors:

Sr. No.	Name & affiliation	Signature
1.	Dr. S. V. Patil Ashokrao Mane College of Pharmary, Dethradgaon	Do. 60 Hum
2.	Dr. B. U. Udugade Ashdered Mane College of Pharmary, Pethroodgean	3 aborquelug Se

Basic Information:

1. Details of programs offered by the college (Give data for current academic year)

Sr. No.	Program Level	Name of the Program/ Course	Duration	Entry Qualification	Medium of instruction	Sanctioned/ approved Student strength	No. of students admitted
1	Under- Graduate	B. Pharm	48 Month	XII Science	English	60	69
2	Post-Graduate	M. Pharm	24 Months	B. Pharm	English	30	26
3	Ph.D.	Ph.D.	36 Months	M. Pharm	English	10	00

2. Furnish the number of the students admitted to the college during this academic year.

	U	G	P	G
Categories	M	F	М	F
SC	02	03	03	01
ST	00	02	00	00
VTA	01	00	00	00
NTB	00	01	00	01
NTC	03	01	00	00
NTD	01	00	00	00
OBC	03	08	03	01
SEBC	00	00	00	00
EWS	00	06	01	01
General/Open	16	18	09	06
TFWS	00	03	00	00
OMS	01	00	00	00

3. Details on students enrollment in the college during the current academic year:

Type of students	UG	PG	Ph.D.	Total
Students from the same state where the college is located	68	26	00	94
Students from other states of India	01	00	00	01
NRI students	00	00	00	00
Foreign students	00	00	00	00
Total	69	26	00	95

4. Course wise Faculty Information

Sr. No.	Name of Faculty Member	Designation	Qualification	Subject	Date of First Appointment	University Approval Letter No. & Date

(Note: Attach separate Sheet)

A: INPUT (80 Marks)

Infrastructure Information -

Sr. No	Criteria	Marks Allotted	Observation	Marks obtained
Class re	noms			
1.	Adequate well-furnished class rooms as per University/Apex body norms Required No.: -2 Available No.: -3- Adequate - 10 Marks Less than Adequate - 05 Marks Not Adequate - 0 Marks	10	Yes	10
2.	Number of classrooms with ICT Facilities Above 50% facilities-10 Marks More than 25% facilities-05 Marks More than 10 % - 02 Marks	10	(No smart Boards)	05
Labora	ntories			
1.	No. and Size of Laboratories as per University Norms/Apex body • Required No:	10	Yes	10
2.	Laboratory equipment available as per University /Apex body norms Adequate- 05 Marks Less than Adequate- 03 Marks Not Adequate-00 Marks	5	Yes	05
3.	Computers available as per University/Apex body Norms. Adequate- 05 Marks Less than Adequate- 03 Marks Not Adequate-00 Marks	5	Yes	05
Libra				
1.	Books in the library (1:5 Students: Books) A) Reference Text Books – 3 Marks B) Periodicals -1 Marks C) News papers -1 Marks)	5	Yes	05
2.	Journals i. International (Two each):2 Marks ii. National : (Two each): 2 Marks iii. E journals (Two each): 1 Mark	5	Yes	05

3.	Digital Library Facilities: (E Journals /CD's/ DVD's/ Infinite/ Delnet etc.) Adequate — 5 Marks Sufficient - 3 Marks Insufficient — 00 Marks	5	Yes	05
5.	Library is automated Fully automated – 05 Marks Partially automated – 03 Marks	5	Yes	03
6.	Reading Room A) Student - 04 Marks B) Faculty – 02 Marks	6	Yes	06
Facu	No. of required Teaching Faculty – A. 100% Appointment- 14 Marks B. 76% to 99% Appointment-10 Marks C. 51% to 75% Appointment- 8 Marks D. Below 50% Appointment- 00 Marks	14	Yes	10

B: PROCESS (200 MARKS)

Teaching-Learning and Evaluation -

Sr.	Criteria	Mark Allotted	Observation	Marks obtained
No I.	The institution assesses the learning levels of the students, after admission and organizes special programs for advanced learners and slow learners Advanced Learners Program :05 Marks Slow Learners Program :05Marks	10	Yes	05
2.	Student centric methods, such as experiential learning, participative learning and problem solving methodologies etc. are used for enhancing learning experiences.	30	Yes	28
3.	Percentage of teachers using ICT for effective teaching with Learning Management Systems (LMS), E-learning resources etc. 96 % to 100% Teachers - 20 Marks 76 % to 95 % Teachers - 15 Marks 51% to 75 % Teachers - 10 Marks 26 % to 50 % Teachers - 05Marks 25 % & Less Teachers - 02 Marks	20	Yes	18
4.	Ratio of mentor to students for academic and stress related issues (Total Teacher: Total Students) (Mentor: Mentee) Mentor: Mentee Ratio (1:50) - 05 Marks Mentor: Mentee Ratio (1:75) - 03Marks Mentor: Mentee Ratio (1:100 & Above) - 02 Marks	5	Yes	05
5.	The Institution ensures effective curriculum delivery through a well planned and documented process Teaching Plan – 02 Marks Departmental meeting record for distribution of workload, timetable etc 01 Mark Feedback- 02 Marks	5	Yes	05
6.	Number of functional MoUs with institutions, industries etc. 05 MOU's-10 Marks	10	Yes	08
7.	Number of linkages for faculty exchange, student exchange, internship, field trip, on- the-job training, research, etc during the year (2 Mark for each activity) (Maximum 10 Marks)		Yes	08
8.	Percentage of students undertaking field projects / internships • 76% to 100% - 10 Marks • 51% to75% - 05Marks • 1% to 50% - 03 Marks	10	Yes	10
9.	Organization & Participation Technical Quiz / Seminar / Paper presentation /Project competition / Cultural events during this year. (Per Event 2 Mark) (Maximum 10 Marks)	10	Yer	10

10.	Number of extension and outreach programs conducted in collaboration with industry, community and Non - Government Organizations through NSS/NCC/Red cross/YRC etc., during the year (Number of extension and outreach programs conducted) (2 Mark per activity)(Maximum 10 Marks)	10	Yes	10
11.	Percentage of students participating in extension activities with Government Organizations, Non-Government Organizations and programs such as Swachh Bharat, Aids Awareness, Gender Issue, etc. during the year 1% to 25% - 04 Marks 26% to 50% - 10Marks 51 to 75% - 12 Marks 76% to 100% - 15 Marks	15	Yes	15
12.	Use of Learning Management System	5	Yes	05
13.	Contribution in Lead College Scheme 1. By college as Participant - 05 Marks 2. By College as Conducting authority - 03 Marks	5	Yes	05
14.	Participation of University sponsored schemes at college level	5	Yes	05

Research -

Sr. No	Criteria	Mark allotted	Observation	Marks obtained
1.	Organizing workshops / seminars	10	Yes	10
2.	Leave and other incentives provided to teachers for research	5	Yes	4
3.	Workshops / seminars organized during this year for inculcating research habits amongst students	10	Yes	08
4.	Research competitions, quiz etc. organized for students during this years	5	No	00
5.	Participation of students inresearch events like Avishkar etc.	10	Yes	08
6.	Financial assistants provided to students for research activities from the institution.	5	Yes	03
7.	Participation in SUK sponsor research Scheme	5	Yes	63

C: OUTPUT (120 MARKS)

Sr. No	Criteria	Mark allotted	Observation	Marks obtained
1.	Average result of final year of last year. 91% to 100% Result - 10 Marks 81% to 90 % Result-08 Marks 71% to 80% Result-06 Marks 61% to 70% Result- 04 Marks 60% & Below Result- 02 marks	10	Yes	10
2.	No. of students passed in first class and above infinal year(last year) - 71% to 100 %- 10 Marks - 51% to 70% - 07 Marks - 26% to -50% - 05 Marks - 25% & Below - 02 Marks	10	Yes	10
3.	No. of students in University merit list in finalyear (last year)	10	Yes	02
4.	Percentage of students qualifying in state/ national/ international level examinations during the year (e.g.: GATE/GPAT/ GMAT/ CAT/ GRE/TOEFL/Civil Services/State government examinations)	15	Yes Yes	10
5.	Percentage of placement of outgoing studentsduring the last year • 31 % To 100% - 05 Marks • 21 to 30% - 03 Marks • 11 to 20 % - 02 Marks • 1 to 10% - 01 Marks	5	Yes	05
6.	Number of research papers published in the Journals during this year Per Paper 2 Mark.	20	Yes	20
7.	Books and chapters in edited volumes / books published, and papers in national / international conference-proceedings during this year.	10	Yes	10
8.	No. of papers presented in symposium / workshop / conference / seminar in thisyear.	20	Yes	20
9.	No. of Faculties contributed as resource persons at QIP/symposium /workshop / conference / seminar in this year.	10	Yes	₩ 08
10	Number of awards and recognition received byfaculty from Government /recognized bodies during this year	10	Yes Yes	05

Guidelines for Grade:

81% and Above = A+

71% to 80 % = A

61% to 70 % = B

51% to 60 % =C

50 % & Below = D

Total Marks Obtained: (Out of 400):

322 Percentage! 80.5

Grade Obtained:

Name and Sign & Date

Dr.S.V. Put

Academic Auditor

Name and Sign & Date

Academic Auditor